

# FORD TRACTOR ACCESSORIES AND SPECIAL ITEMS PARTS CATALOG

1939/1964

FORD TRACTOR DIVISION

FORD MOTOR COMPANY

PRINTED IN U. S. A.

COPYRIGHT 1969 FORD MOTOR COMPANY

#### THIS CATALOG REPLACES :

PA-8805	Accessories & Special Rems	dated April, 190
FA-8805-1	Incort - Fleaher Kits	Sept., 190
PA-1205-2	Invert	June, 198
PA-1906-4	Insert	February, 196
PA-8203-1	Insert - Critedee & Valve	June, 196
PA-8005-A	Accessories & Special Rents	December, 199
P/-8905-J1	Insert	August, 19

For Hydraelic Equipment (Valves, Hose Kits & Cylinders) refer to PA-9022

DESCRIPTION

PA-8205-R

INDEX

PAGE NO.

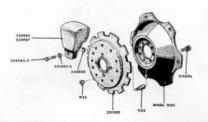
October, 1969

1	WHESTS	
		A-1-2 th
		4-1-6,
		A-1-4 A-1-10
		A-1-10
	Tire Pump and Gauge Assembly	A-1-17
2	BRAKES	
	Parking Drake Kit	h-2-1
	Select-O-Speed Parking Brake XR	1-2-2
3	STEERING	
		1-2-1
	Fordson Major Power Steering XII	1-3-2
5	HYDRAULIC CONTROLS & LIFT	
	Mydraulic Ctl Filter Adapting Kit	1-5-1
	Rydrauli Oll Filter Ausgerig and Swinging Drawbard Category I Attaching Kit (8000)	*-5-2
	Category I Attaching Kit (8000)	4-5-3
		A-5-4
		1-5-6
	Position Control / Hackmant (7 ML) Treesport Lock Assembly Accumulator Gas Bettle thit (6300).	h-1-8
	ENCINE	
		6-6-1 6-6-2
	Rortzoetal Exhaust Dit (Ford Diesel)	1-6-3
		1-6-4
7	TRANSMISSION, CLUTCH & P.T.G.	
		1-1-1
		A-7-2 A-7-3
	P. T. O. Belt Pullers	leTe4
	Ford, 1939/- & Desta 11-67/8-60.	
		1-7-7
	Fordern Mater	A-7-8

Guard (P.T. O.)	Forthern Major  th Assembly  th Ellier Cap  sk Fillier Cap  ske Fillier Cap .	ine Only		::				::				A-T-10 A-T-10 A-T-10 A-T-11 A-D-1 A-D-1 A-D-2
Raiged P. T. O. for Guard (P. T. O.) Adapter (P. T. O.) Live P. T. O. Giste P. T. O. Casseraio 9 FUEL SYSTEM Lookable Fael Tu Fuel Stat-Off Plas 6000 Dissel Pael Dissel Pre-Clean Ejectric Paul Tiu	Forthern Major  th Assembly  th Ellier Cap  sk Fillier Cap  ske Fillier Cap .	ine Only		::				::				A-T-10 A-T-10 A-T-10 A-T-11 A-D-1 A-D-1 A-D-2
Guard (P.T. O.)	th Assembly	ine Only		::				::				A-T-10 A-T-10 A-T-10 A-T-11 A-D-1 A-D-1 A-D-2
Guard (P.T. O.)	th Assembly	ine Only		::				::				A-T-10 A-T-10 A-T-10 A-T-11 A-D-1 A-D-1 A-D-2
Adapter (P. T. O.). Live P. T. O. Chiefe P. T. O. Conversion 9 FUEL SYSTEM Lookable Fast Tar Fact Start-Off Place 6000 Dinnel Fac-Clean Electric Part Dinnel Fac-Clean Electric Part	th Assembly  n Kit  nk Filher Cup  nger Assembly (Santy  Frinarr Amy  set  - Off (Dinami)	ine Only		::	::			::				A-7-10 A-7-10 A-7-11 A-9-1 A-9-1 A-9-2 A-9-2
Live P. T. O. Clair P. T. O. Conversio FUEL STSTEM Lookable Fact Ta Foot Swat-Off Flac 6000 Dissel Fact Dissel Fac-Claim Electric Fact Line	ch Assembly  n Elt  ck Tiller Cup  oper Assembly (Gasel)  Primer Assembly (Gasel)  fc  fc  fc (Dissai)	ine Only	::	::	::		::	::		::		A-7-10 A-7-11 A-9-1 A-9-1 A-9-2 A-9-2
P. T. O. Conversio  FUEL SYSTEM  Lookable Faci Ta: Fuci Swat-Off Flac 6000 Diesel Fuci Diesel Fuci Electric Faci Sh	n Kit  sk Filler Cup .  sper Assembly (Gardi Primer Assembly (Gardi Primer Assembly  c. Cff (Dissel)	ine Only	::							 		A-9-1 A-9-1 A-9-2 A-9-2
Lockable Fuel Tx Fuel Stat-Off Flat 6000 Diesel Fuel Diesel Fre-Clean Electric Fuel Bu	nger Assembly (Gaset) Primer Assy. Kit er a-Off (Dissail)	ise Only		::	::	::		::		::	:	A-9-1 A-9-2
Fuel Sept-Off Plan 6000 Diesel Fuel Diesel Pre-Clean Electric Paul Shu	nger Assembly (Gaset) Primer Assy. Kit er a-Off (Dissail)	ise Only		::	::	::		::		::	:	A-9-1 A-9-2
6000 Diesel Fuel Diesel Pre-Clean Electric Paul Shu	Primer Assy, Kit er er	::::	 									4-9-2
Diesel Pre-Clean Ejectric Paul Shu	er c-Off (Diesel)											
Electric Past thu	t-Off (Dissel)		 ::	::	::	::	::	::				
Electric Past the					• •	• •						
										• •		Arres
Secreta Piloson												A-11-1, 2
Propries Pales	Kit (Ford)									٠.		A-11-11
Programme Serve	ALL (FORM) TITLE		 									
13 SEATS												
												4-13-1
Rest-O-Ride Seul			 					• •	٠.			4-12-1
Prior Rest-C-Hid Tractor Seat (EX.	2N, 8N)											A-18-5
14 BODY												
Front Bumper												A-14-1
	g Tope & Rear Curtal											
Half Cale												A-14-1, 4
	Top											
Rear Cur	fulls							٠.	٠.			A-14-5
APPEARANCE & MAIL	NTENANCE MATERIA	ALS .										

NUMERICAL INDEX A-20-1, 2, 3 PA-8205-B October, 1969

# REAR WHEEL WEIGHTS



ria.	PART NO.	PART NAME	NO.	REMARKS	YEA
	SUGMENT TV	PE - ALL PURPOSE - ROWCROP - LCG - INDUSTRIAL	- HD	INDUSTRIAL - DEXTA	
_		Kit - Rear Wheel Weight - Regular	1		55/
_	FPN-1020-A *	Kit - Rear Wheel Weight - Heavy Duty	1	800,1801,4000 Series Only	55/
	FPN-1020-B * 231302 *	Disc - Rear Wheel Weight (Approx. 34# each)	2		10000
_	230887 *	Segment - Regular (Approx. 30# each)	24		
_	230983 *	Segment - H. D. (Approx. 45# each)	24	800,1801,4000 Series Only	
-	200000	351505-S8 Washer - 5/8 Flat			_
_		354364-S8 Bolt - 5/8-11 x 3 (Weight Segments to Disc)	24		-
_	230888	Washer - Rear Wheel Weight Bolt (Rubber)	24		-
_	8N-1132-A	Nut - Rear Wheel Flange (Weight Segments & Disc to			-
_	Olt-1144-7	Rear Wheels)	8	-	-
_	C3NN-1132-A	Nut - Rear Wheel Inner Cap (R. H. Thread)	8	H. D. Indus. W/C3NN-1036-L	-
	* Not sold by T. &		-		-
_			-		

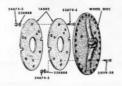


FIG.	PART NO.	PART HAME		MEN	AARKS		YEA
riu.		DISC TYPE - 8000	300 Lbs,	600 Lbs.	900 Lbs.	1200 Lbs.	
_		Weight - Rear Wheel (Approx. 150 lbs.)	2	4	6	8	61/
_	CONN-1A002-A *	34674 - S36Nut - 3/4-10 Hex	6	12	18	6	
		23119-88 Bolt - 3/4-10 x 4 (Weights to Rear Wheel) Sq. Hd.	6	6	6		
_		23079-S8 Bolt - 3/4-10 x 2 3/4 (Weight to Wt.) Sq. Hd.		6	12		
		23183-S8 Bolt - 3/4-10 x 8 (Weights to Rear Wheels) Sq. Hd.				6	
_	230888	Washer - Rear Wheel Weight Bolt (Rubber)	6	12	18	6	

PA-8205-B

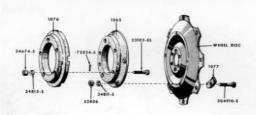


FIG.	PART NO.	PART NAME		REMARKS		
		FORDSON MAJOR	200 Lbs.	-400 Lbs.	600 Lbs.	
	DDN-1065 *	Weight Rear Wheel	2	2	- 2	52/-
	E27N-1077	Reinforcement Rear Wheel Disc	10	10	10	- 200
		304910-88 Bolt - 5/8-18 x 2 3/4 Hex Hd.	4			
		33806-S36. Nut - 5/8-18 Hex				
51	4	34811-S36 Lockwasher - 5/8 (Wt, to Wheel)	10	10	10	
		149				
	DDN-1076 *	Weight - Rear Wheel - Outer (Aux.)		2	4	
		23103-ES Bolt - 3/4-10 x 3 1/2 Hex Hd. Spec. Drld.		6	12	
	10	34674-S36 Nut - 3/4-10 Hex	-	- 6	12	
		34813-S36 Washer - 3/4 Lock	-	6	12	
		72034-S8 Pin - 3/32 x 1 Cotter (Outer or Aux. Wt. to Rear				
		Wheel Weight)		6	12	
1/-	* Not sold by T.	I. Operations (U.S.) - Order from Sales District				

# FRONT WHEEL WEIGHTS



FIG.	PART NO.	PART NAME	NO.	REMARKS	YEA
		- ALL TRACTORS -			
	FPN-1015-A *	Kit - Front Wheel Weight	1		52/
		Order Components as follows -			
	230871 *	Segment - Front Wheel Weight (Approx. 50# each)	4	Except Rowcrop	55/ 57/
		W/Wide Front Adj. Axle	4	Rowerop	57/
		34808-S7 Washer - 7/16 Lock			
	december 1	44732-S8 Washer - 7/16 Flat			
		34671-S36 Nut - 7/16-20 Hex			
		354303-S8 Bolt - 7/16-20 x 4 (Weight Segments to Frt.			
		Wheels) Hex Hd.	8	Except Rowcrop	52/
		W/Wide Front Axle	8	Rowerop	57/

PA-8205-B \* Not sold by T. & I. Operations (U. S.) - Order from Sales District

October, 1969

# FRONT END WEIGHTS

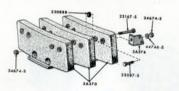
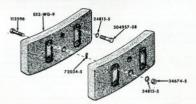


FIG.	PART NO. PART NAME			YEAR			
		6000 TRACTOR	130 Lbs.	260 Lbs.	390 Lbs.	520 Lbs.	
	CONN-3A370-A *	Weight - Front End (Approx. 130 lbs.)	1	2	3	4	
	CONN-3A369-A -	Bracket - Front End Weight - R, H,	1	1	1	1	
	CONN-3A376-A	Bracket - Front End Weight - L. H.	1	1	1	1	
		34811-S36Washer - 5/8 Lock			-		
		375742-S8 Bolt - 5/8-11 x 2 (Brackets to Front Hood) Hex Hd	4	4	4	4	
		304922-S8 Bolt - 5/8-11 x 3 (Attach Front End Weight to	34				
		Front Pedestal Assy.) Hex Hd.	2	2	2	2	
		34674-536Nut - 3/4-10 Hex				10000	
		44746-S8 Washer - 3/4 Flat					
		23087-S8 Boit - 3/4-10 x 3 (Front End Weight to Bracket)			2111		
		Sq. Hd.	2	2	2	2	
		34674-S36 Nut - 3/4-10 Hex					
		23167-88 Boit - 3/4-10 x 7 (Attach Front End Weight #2 &				100	
		3 to Front End Weight \$1) Sq. Hd.			2	2	
		34674-836 Nut - 3/4-10 Hex					
		23127-S8 Bolt - 3/4-10 x 4.50 (Attach Front End Weight		- 2		200	
		\$4 to \$3) Sq. Hd.		2		2	2.1
	230888	Washer - Front End Weight Bolt (Rubber)		2	2	4	



ria.	PART NO.	PART HAME	NO.	REMARKS	YEA
		FORDSON MAJOR			
	E-53-WG-9 *	Kit - Front End Weight	AR	1578886/-	
	and the same of	Consists of -			
	E-52-WG-9 *	Weight - Front End	AR	1578886/-	
		34813-836Washer - 3/4 Lock	6)	Weight to Front	
	9	304957-S8 Bolt - 3/4-10 x 3 3/4 Hex Hd,	2)	Crossmember	
		113596-ES Bolt - 3/4-10 x 4 1/4 Sq. Hd.	4)		
		34674-S36 Nut - 3/4-10 Hex	6)	Front Weight Bolt	
		72034-S8 Pin - 3/32 x 1 Cotter	1)		
	Not Sold by T. & I.	Operations (U.S.) Order from Sales District		October, 1969	

# FRONT END WEIGHTS

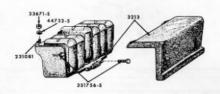


FIG.	PART NO.	PART NAME	NO.	REMARKS	YEAR
		FORD 4-CYLINDER ROWCROP			
	230999 *	Box Assy Front End Weight (Approx. 420\$)			
-	200000	(Includes 6 Weights, Part No. 230862 *, Approx.			
		48\$ each)	1		55/
		Consists of -			
-		Box Assy Frt. End Weight (Less Segments) N.S.	1		55/
		Consists of -			
	351756-38	Bolt - 5/8-11 x 1, 56 (Box to Pedestal) Hex Hd.	4		55/
	231081	Bolt - Cover to Box	2		55/
	44732-88	Washer - 7/16 Flat	2		55/
	34671-534	Nut - 7/16-20 Hex (Cover to Box)	2		
	PRIOR MODELS	ONLY			
	355584-38	Eyebolt - 7/16-20 x 2, 68 (Cover to Box)	2		55
	72003-58	Pin - 1/16 x 1/2 Cotter	2		55
	73939-8	Pin - 1/4 x 1, 31 (Eyebolt to Box) Clevis	2		55
- 1					
- 100					
					_
					_
					_
					_
					_
					_
	0		-		_
			-		_
					_
_			-		_
_			_		_
_					_
			-		
_			-		
_			1		

PA-8205-B

October, 1969

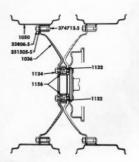
# FRONT BUMPER WEIGHTS



FIG	PART NUMBER	PART NAME	1.2	NO.	MODEL OR SERIES	TEA
-				AR	All Pur., LCG, Industrial, Dexta	39/
1	C5NN+17750-B	Bumper, Front	- 1	MA.	All Pur., Ded, mouserial, beans	007
		354369-S8 Bolt, 5/8 - 18 x 4 Hex		_		-
			Bumper			
		20000-000 11011 0/ 1 10 1111 /	to Axle	2		
		305225 Decal, Ford Identificat	tion	1		
2	312585	Weight, 100\$ Front Bumper (Not Ser-	viced -	_		
~		Procure Locally)(maximum	quantity -			
		four per Bumper)		AR		
A	312846	Kit. Front Bumper Weight Brace		1		
n_	012010	Consists of Braces which are not s	serviced			
		plus items listed below:				
-		354460-S8 Bolt, 5/8 - 18 x 4, 12 H	lex)			
-		351500-S7 Lockwasher, 5/8	) Brace			
		33806-S34 Nut, 5/8 - 18 Hex	)to Axle			
-		351195-S8 Bolt, 1/2 - 20 x 1.38 H	lex)			
		34809-S8 Lockwasher, 1/2	) Brace			
		33846-S36 Nut, 1/2 - 20 Hex	)to Bumper	2		
4	312598	Reinforcement, Front Bumper Sup	oport -			
•	0.000	(Not serviced separately - To be				
		to front bumper)		2		1.5
E	309571	Kit, Front Bumper Weight Clamp - (	One kit for			
5		each Front Bumper Weight)		AR		
-		Consists of Clamps which are not	serviced	-		
		Plus items listed below:				
5		23150-S8 Bolt, 5/8 - 11 x 8,00 :	Sq. Hd. )Wt, to	2		
		353035-S8 Nut, 5/8 - 11 Hex	)Clami			

PA-8205-B

# DUAL REAR WHEEL PARTS



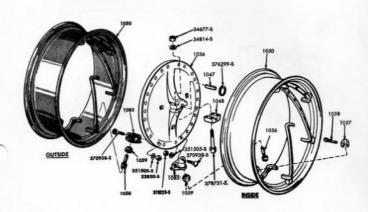


#### DUAL REAR WHEEL PARTS 4-CYLINDER FORD TRACTORS

YG.	PART NO.	PART HAME	MO. MEQ.	REMARKS	YEAR
		8N - NAA - ALL PURPOSE - ROWCROP - INDU	STRIAL		
_	NCA-1020-B	Rim Assy Rear Wheel	2		48/
_	957E-1017-B	Disc - Rear Wheel	2		48/
		351505-88 Washer - 5/8 Flat			
		33806-S36 Nut - 5/8-18 Hex			
		370938-S36 Bolt - 5/8-18 x 2, 82 (Rim to Disc) Carr.	12		48/
	8N-1156-A2	Spacer - Rear Wheel	2		48/
	8N-1132-A2	Nut - Rear Wheel Flange	16		48/
_		- LCG -			
	CONN-1050-N	Rim Assy, - Rear Wheel	2		61/
	CONN-1036-F	Disc - Rear Wheel	2		61/
	8N-1132-A	Nut - Rear Wheel Flange	16		61/
	8N-1156-A2	Spacer - Rear Wheel	2		61/
		33806-S36 Nut - 5/8-18 Hex			
		374713-836 Bolt - 5/8-18 x 3, 40 (Rim to Disc) Carr.	12		61/

A-1-7

# DUAL REAR WHEELS

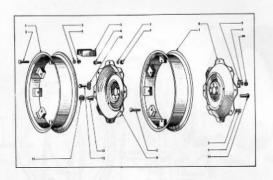


10.	PART NO.	PART NAME	NO.	REMARKS	YEAR
		DUAL REAR WHEELS FOR 6000 T	RACTORS		
_	CONN-1050-A	Rim Assy, - Rear Wheel (12, 38)	AR		61/ 61/ 61/ 61/ 61/
	CONN-1050-D2	Rim Assy Rear Wheel (14, 38)	AR		61/
	CONN-1056-A	Screw - Rear Wheel Rim Adj. (5/8-14)	12		61,
	CONN-1059-A	Nut - Adj. Screw (7/8-14)	12		61
_	C3NN-1085-A	Retainer - Adj. Screw	12		61,
_		379223-S43 Nut- 5/8-18 Hex			
_		351505-58 Washer - 5/8 Flat			
_		370938-S36 Bolt - 5/8-18 x 3 Carr.	24		61
_	-	The state of the s			- 10 CO

PA-8205-B


October, 1969

# DUAL REAR WHEELS - FORDSON MAJOR



	PART NO.	PART NAME	NO. PEQ.	REMARKS	YEA
		FORDSON MAJOR DUAL REAR WHEELS			
1	DKN-1037-B	Rim Assy Rear Wheel	2		54/
2		370938-536 Bolt - 5/8-11 x 2-3/4 (Disc to Rim) Carr.	16		54/
3		34811-S36Washer - 5/8 Lock	42		
4		33849-536Nut - 5/8-11 Hex			
4.4		379223-S43 Nut - 5/8-18 Hex			54,
5	E27N-1033	Bracket - Rear Wheel Spacer	16		34,
6		304768-S36Bolt - 5/8-11 x 1 1/2 (Bracket to Disc)	16		_
7		33849-836 Nut - 5/8-11 Hex			
R	E27N-1017-C	Disc - Rear Wheel (11 x 38) (12 x 38)	2		54,
9	E1-HA-9	Reinforcement - Rear Wheel Disc	10	-	54,
10	E27N-1077	Reinforcement - Rear Wheel Disc	10		54,
11	BB-1134	Nut - Outer (Shaft to Wheel)	12		54
11		304923-S8 Bolt - 5/8-18 x 3 (Reinforcement to Rear			
		Wheel Disc) Hex	10		- 54
13	BB-1132	Nut - Inner (Shaft to Wheel)	12		54
14	E27N-1118-A	Bolt - Rear Axle Shaft to Wheel	12		54

# POWER ADJUSTED REAR WHEELS



52" TO 76"
ON
ALL PURPOSE
TRACTORS

56" TO 84" ON

ROWCROP


TRACTORS

FIG.	PART NO.	PART HAME	NO.	REMARKS	YEAR
	POWER	ADJUSTED REAR WHEELS FOR ALL 4 CYLINDER FO	RD 1	TRACTORS (1955/-)	
	NDB-1020-B	Rim Assy.	2		55/
	E12-HA-9	Clamp Assy Rim Adj.	2		55/
	NDB-1076-B	Stop - Rim Adj. Outer	2		55/
	Company of the Compan	33846-S8 Nut - 1/2-20 (Stop to Guide) Hex	2		55/
	E10-HA-9	Clamp - Wheel Rim	6		55/
	E8-HA-9 *	Disc	2		55/
	18175 NO. DEC.	370692-834 Washer - 5/8 Flat	8		55/
		33806-S36 Nut - 5/8-18 (Wheel to Flange) Hex	8		55/
	312932	Extension Assy Rear Axle	2		55/ 55/
		354571-S8Bolt 5/8-18x 1.75 (Rim & Cip to Di sc) Carr.	8		557
	8N-1132-A *	Nut, Rear Wheel Spacer	16	Rowerop	55/
	8N-1134	Nut - Rear Wheel	16	energy warms	55/ 55/
	8N-1156-A2	SPACER - Rear Wheel	2	Rowerop	55/

\*8N-1132-A Nut & 8N-1156-A2 Spacer needed when used with 700 & 900 Rowcrop Tractors October, 1969

PA-8205-B

# REAR WHEEL SPACER



ria.	PART NO.	PART NAME	NO.	REMARKS	YEAR
1	231156	Spacer - Rear Wheel (2" Thick)	2	Rowerop	55/
0	231158	Nut - Rear Wheel Inner Cap - R. H. Thread	16	Rowerop	55/
-		Recommended for use with 2 Row Corn Pickers			

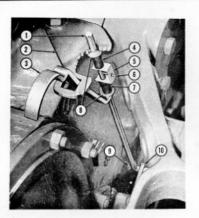
# TIRE PUMP & GAUGE



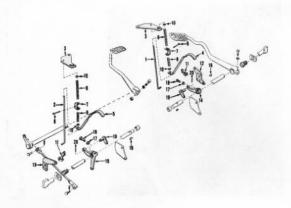
FIG.	PART NO.	PART NAME	NO. PEQ.	REMARKS	YEAR
	312399	Tire Pump & Gauge Assy.	1		39/
	8C-17063-A	Connector Assy Pump Hose	1		
ria.	309550	Kit - Tire Pump Universal Adapter	1		
		Consists of the following -			
		(1) Adapter - 18MM			
	1	(1) Adapter - 18MM to 14MM			
		(1) Adapter - 18MM to 7/8			
		(1) Adapter - 18MM to 10MM			

PA-8205-B

# PARKING BRAKE KIT



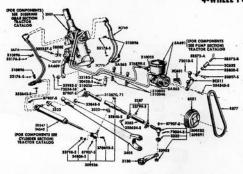
	FPN-2782-A	Kit - Parking Brake	1	All Pur. , Rowerop, LCG, HD Indu	strial55/
		Consists of the following:			
	B9NN-2A645-A	Rod, R. H.	1		
	B9NN-2A646-A	Rod, L. H.	1		
2	312817	Guide	2		
3	312820	Handle, R. H.	1		
85	312886	Handle, L. H.	1		
4	312822	Spring	2		
5		372118-S2 Clip	2		
6		42300-S8 Screw, Clip	2		
7	312821	Spring	2		
8		44719-S Washer 5/8 Flat	4		
		on tractors not previously equipped with parking o purchase the following parts:	brakes it	will be necessary	
9	8M-9825	Clip - Parking Brake Pawl Control Rod	2		
10	NCA-22071-A	Lever - Parking Brake - R. H.	1		
	NCA-22072-A	Lever - Parking Brake - L., H.	1		



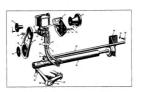
#### SELECT-O-SPEED PARKING BRAKE CONTROL

FIQ.	PART NO.	PART NAME	NO. PEG.	REMARKS	YEAR
	FPN-2782-B	Kit - Select-O-Speed Parking Brake	1		63/
		Consists of the following-			
1	B9NN-2A645-A	Rod - Pawl Control R. H.	1		63/
2	B9NN-2A646-A	Rod - Pawl Control L. H.	1		63/
3	312817	Guide - Control Rod	2		63/
4	312820	Handle - R. H.	1		63/
5	312886	Handle - L. H.	1		63/
6.	312822	Spring - Control Rod, Upper	2		63/
7		372118-S2 Clip - Rod Spring Adjusting	2		63/
8		42300-88 Screw - \$10-16 x .38 Slotted Hd.	2		63/
9	312821	Spring - Control Rod Lower	2		63/
10	-	44719-8 Washer - 1/4 Flat	4		63/
11	8M-9825	Clip - Rod End Clevia	2		63/
12	NCA-22071-A	Lever - Pawl Control R. H.	1		63/
13	NC A-22072-A	Lever - Pawl Control L. H.	1		63/
14	NCA-2324-A	Arm - Brake Camshaft (Right Side)	1		63/
15	NCA-2315-A	Lever - Brake Camshaft (Left Side)	1		63/
16	-	74181-8 Key 1/4 x 7/8 Woodruff	2		63/
17		34808-87 Washer 7/16 Lock	2		63/
18		304799-S8 Bolt 7/16 - 20 x 1.75 (Arm & Lever to			
	- management of the	Camshaft) Hex Hd	2		63/
19	NCA-22785-B	Pawl Assy	2		63/
20		357479-S8 Pin, 3/16 x 1.00 Roll	2		63/


4-WHEEL POWER STEERING



FPN-3A705-A	Kit - 4 Wheel Power 8 Consists of the following			1 All Purpose, LCG	50/
PART NO.	DESCRIPTION	QTY.	PART NO.	DESCRIPTION	QTY.
CONN-B994-A	"O" Ring	1			
51-3287	Clamp	1	73897-38	Pin	1
C3NN-3503-D	Gear & Valve Assy.	. 1	87032-894	"O" Ring	1
C7NN-3 4 540-14	Cylinder Assy, R. H.	1	87907-88	Fitting	4
C7NN-3D547-A	Cylinder Assy, L. H.	1	304652-88	Bolt	1
B8NN-3,4562-A	Tube Assy.	1	304780-88	Bolt	4
Dollin-shoom-h	rane Mani.	1970	304861-836	Bolt	1
B8NN-3A563-A	Tube Assy.	1			
CONN-3A717-B	Tube Assy.	1	309526	Kit	2
CONN-3C769-A	Tube Assy.	1	309591	Kit	2
CONN-3C770-A	Tube Assy.	1	310025	Hose	1
CONN-3B572-A	Rod	1	310034	Rod Assv.	1
CONN-3B572-B	Rod	1	310035	Rod Assy.	1
COLIN-DDVIE-D			310038	Bracket	1
CONN-3C631-B	Bracket	1			
CONN-3C632-A	Turnbuckle	1	310045	Clamp Assy.	2
C3NN-3 A691-B	Pump	1	310046	Clamp Assy.	2
CONN-6351-A	Pulley	1	310065	Cover	2
EAF-8577-A	Belt	1	310799	Arm	2
CONN-16A901-D		2	310896	Clamp	4
COMM-10 PRO1-D	Decar.		311056	Tube Assy.	. 1
304777-58	Bott	1			
31540-88	Screw	3	312870	End Assy.	1
33176-82	Screw	4	312871	End Assy.	1
33183-82	Screw	. 2	312874	Sleeve	2
33444-88	Screw	2	313874	Bolt	1
33800-88	Nut	1	352486-88	Bolt	1
99900-00		7.7	356515-88B	Emblem	1
33848-88	Nut	2			
33983-88	Nut	1	370735-87	Nut	3
34807-87	Washer	1	370927-88	Nut	4
55714-58	Nut	4	372586-8	Adapter	1
72010-88	Pin	i	376859-8	Clamp Assy.	2
72010-36	Pin Dia	i	8E-8678-C	Installation Instructions	1



E16-WR-6	Kir Co	- Power Steering nelate of the follows	ng -		1	Fordace Major	52,
NO.	PART NO.	DESCRIPTION	gtr.	ITEM NO.	PART NO.	DESCRIPTION	grr.
1	204702-536	Bolt	4	18	E11-LD-9	Pulley	1
2	DKN-8997-C	Hub	1	19	D80K-8626-C	Belt	1
3	E6-LD-9	Pump & Res.	- 1	20	E190-LD-9	Hose Assy.	1
	E5.LD.9	Bracket	1	21	E191-LD-9	Scee Assy.	1
	DKN-8929-D	Paller	1		E195-LD-9	Adapter	1
	34805_535	Lockwaster	10	22	E68-LD-9	Strap (N. S.)	1
	32799-59	Nat	4	23	72053-88	Cotter Pin	3
10	34090-58	Nat	1	26	33967-58	Nut	2
11	34943-87	Washer	1	25	DDN-3304-C	Link Assy.	1
12	74174-5	Key - Woodruff	1	26	E18-LD-9	Cylinder Assy.	1
13	Y-9443	Washer	7	27	DKN-3133-C	Acm Assy.	1
14	34801-835	Lockwasher	10	28	E1-LD-9	Bracket	1
	204183-825	Bell	3	29	34849-57	Washer	4
16	DKN-4332-B	Washer	1	30	304783-836	Bolt	4
17	E8-LD-9	Paller	1	31	116022-ES	Washer	1
	304545-536	Belt	3	32	20557-252	Bolt	. 1
	304991-58	Bolt	1	33	380135-843	Nut	1
				. 34	58716-88	Not	2

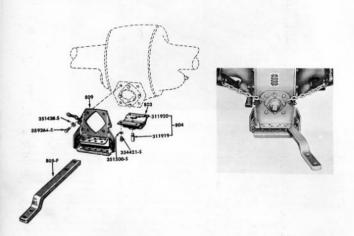


HYDRAULIC OIL FILTER ADAPTING KIT

FIG	PART NUMBER	PART NAME	NO. REGO		YEA
	CAPN-500-A	Kit - Hyd, Oil Filter Adapting	1		55/
	All a later and a	Consists of the following:			
1	CONN-B878-A	Adapter - Hyd. Lift Oil Filter Outer	1		
		374373-S8 Bolt, 3/8 - 24 x 1.25 (Ada			
		to Ctr. Hsg.) Hex Drld. E			-
	CONN-B879-A	Insert - Hyd. Lift Oil Filt. Outer Ada	pt. 1		
2	CONN-B880-A	Adapter - Hyd. Lift Oil Filter Inner	1		
3	CONN-B881-A	Gasket - Hyd. Lift Oil Filter Adapter	2		
4	CONN-B882-A\$	Tube - Hyd. Lift Oil Filter Inlet	1		
5	CONN-B883-A#	Tube - Hyd. Lift Oil Filter Outlet	1		
6	A1.000000000000000000000000000000000000	72051-S8 Pin, 1/16 x 1.25 (Tube to 1	nner		
		Adapter) Cotter	1		
7		374285-S2# Clip, Filter Outlet Tube	1		
8	CONN-B886-A	Tube - Hyd. Lift Cyl. Outlet	1		
7		APN-500-A on Offset Tractors delete one ear ad add the following. Tube - Hyd. Lift Oil Filter Inlet	th of CONN-	B882-A Tube, CONN-B883-A and Offset	
	CONN-B883-B	Tube - Hyd. Lift Oil Filter Outlet	- 1	Offset	
-	CONN-A949-A	Tube Assy Hyd. Lift Oil Drain Upp	er 1	Offset	
	COMIT-MATERIAL MATERIAL MATERI	(Used in place of B9NN-A949-B)	***	***************************************	
		FILTER FOR USE WITH CA	PN-500-A K	TT .	
9	C5NN-6714-B	Filter Assy Engine Oil (Throwaway	Type) 1		
		PARTS REQUIRED FOR TRACTOR HYDRA	ULIC SYSTE	М	
_	B9NN-440-E	Bshng, -Hyd, Lift Unid, Val. Frt, (Blue)(1	.0002-1.000	4) 1 Alt. W/F	55/
	B9NN-440-F	Bahng Hyd. Lift Unld. Val. Frt. (Yell.			55/
	B9NN-481-B	Bshng Hyd, Lift Cont. Val. (Blue)(1.0	002-1,0004)	1	55/
	B9NN-913-A	Valve - Hyd, Lift Cont, (White)(, 5017-, 50	119)	1 Alt. W/B & C	55/
	B9NN-913-B	Valve - Hyd. Lift Cont. (Blue)(.591959		1 Alt. W/A & C	
	B9NN-913-C	Valve - Hyd, Lift Cont, (Yellow)(, 5921-,		1 Alt. W/A & B	55/
	NCA-A951-A	Restrictor - Hyd. Lift Control Flow			90/
_	MCN-W931-W	Nestrictor - nya. Lift Control Flow		1	

PA-8205-B

# SWINGING DRAWBAR



	NAA Purpose Dexta	Rowerop
- 1	LPEAUL	

	PART NO.	PART RAME	NO.	REQ.	REMARKS	YEA
	NCA-803-B	Clevis Assy Drawbar	1			
	NCB-803-B	Clevis Assy Drawbar		1		
		354421-S8B Bolt - 5/8-11 x 1.38 (Clevis				
- 1		to Center Housing) Hex Hd.	4	4		
	CBPN-804-A	Kit - Pin & Spring Drawbar Clevis (7/8" Dia.) Consists of -	1	1		
		(1) 311919 Pin (N, S.)				
-4		(1) 311920 Spring				
	CONN-805-F	Drawbar - Swinging	1			
٧.	CONN-805-G	Drawbar - Swinging		1	Comment of the Commen	
-11	NCA-809-A	Hanger Assy Swinging Drawbar	1*		NAA, 600, Dexta	
	NCB-809-A	Hanger Assy Swinging Drawbar	-	1	700, 900	
	NDA-808-A	Hanger Assy Swinging Drawbar 34808-S7 Washer - 7/16 Lock	1.	-	800	
		359264-S8 Bolt - 7/16-14 x 1.50 (Hanger to				
		Rear Axle Assy.) Hex Hd.	4	4		
	<ul> <li>Use proper Hanger</li> </ul>	for model on which Drawbar is being installed.				
						-

# CATEGORY I ATTACHING KIT

FOR 6000 TRACTORS









-	PART NO.	PART HAME	NO.	REMARKS	YEAR
FIG.	PART NO.	Total Control	AR	8000	61/
_	CONN-C923-B	Kit - Category I Attaching	AH	6000	44
_	COMIT-CORE D	Consists of the following -			
-	CONN-C877-B	End Assy Hyd. Lift Link - R. H.	1		61/
			1		61/
	CONN-C878-B	End Assy Hyd. Lift Link - L. H. Socket - Adj. Upper Link - Rear	1		61/
	CONN-A914-D	Socket - Adl. Opper Link - Real			

# FIXED DRAWBAR



Quickly installed on all 4-Cylinder Ford & Dexta Tractors where this type of drawbar is desired.

# STABILIZER LINK KITS

YEAR	MODEL	PART NO.
39/	All Purpose, LCG, Industrial & Dexta	231253
55/	Rowcrop	231076
58/	H. D. Industrial	312533 *

<sup>\*</sup> The following parts are also required -

<sup>2 - 230044</sup> Pins, 2 - 34811-S7 Washers, 2 - 33806-S8 Nuts, & 2 - 2N-608 Pins





#### 4 - WHEEL STABILIZER LINK KIT

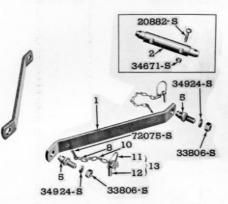
	PART NUMBER	PART NAME	MEG D	HODEL OR SERIES	YEAR		
_	231253	Kit - Stabilizer Link	1	All Pur., LCG, Ind. & Dexta	39/		
		Consists of the following:			Can't		
1	230042	Link, Stabilizer	2		39/		
2	231254	Bracket, Stabilizer Link, R. H. & L. H.	Bracket, Stabilizer Link, R. H. & L. H. 2				
4	230044	Pin, Bracket to Link Anchor	2		39/		
5	9N-508-B	Anchor	2		39/		
6		351500-57 Washer, 5/8" Lock	2		39/		
7		33806-S36 Nut. 5/8 - 18 (Anchor Pin)Hex	2		397		
8	9N-573-B	Chain	2		39/		
9	2N-608	Linch Pin & Locking Ring Assy.	2		39/		

PA-8205-B October, 1969

STABILIZER LINK

KITS


# ACCESSORIES AND SPECIAL ITEMS



IG.	PART NO.	PART NAME	I NO.	REMARKS	YEAR
-			NO.	-	1.00
		ROWCROP STABILIZER LINK KIT			
	231076	Kit - Stabilizer Link - Used W/NCB-802-B	1	Rowerop	55/
	-	Consist of the following -			
1	230917	Link - Stabilizer	2		55/
2	230918	Pin - Stabilizer Link Pivot	1		55/5
77		34671-534 Nut - 7/16-20 Hex	2		55/5
		304863-836 Bolt - 7/16-20 x 2, 25 (Pin to Clevia)			
		Hex Hd.	2		55/5
5	230044	Pin - Anchor	7	150	55/
		34924-87 Washer - 5/8 Int. Tooth Lock	2		55/
		33806-836 Nut - 5/8-18 (Anchor Pin to Lower		4	
		Link) Hex	2		55/
8	9N-508-B	Anchor	4		55/
		72075-88 Pin - 1/4 x 1 1/2 (Anchor to Link)			100
		Cotter	4		55/
10	9N-573-B	Chain - Linch Pin	4		55/
11	2N-608	Linch Pin & Locking Ring Assy.	4		55/
_		H. D. INDUSTRIAL STABILIZER LINKS			
	******		T -		1
5	312533 230044	Link - Drawbar Stabilizer	2		58/
9	200044	Pin - Stabilizer Link Pivot	2		58/
-		34811-535 Washer - 5/8 Lock 33806-S35 Nut - 5/8-18 (Pivot Pin to Frame Side	2		-
-			-		
1	227 202	Member Hanger) Hex	2		58/
1	2N-608	Linch Pin & Locking Ring Assy.	2		58/

FMD POSITION CONTROL ATTACHMENT


PART NO. 102150



ria.	PART NO.	PART NAME	MO. REG.	REMARKS	YEAR
		POSITION CONTROL ATTACHMENT (FMD &	FPM	)	
	102150	Position Control Attachment	1	FMD, FPM Prior to	
10				Serial \$1578885	52/60
		Consists of the following -			
1		Quadrant - Adj. Arm - Not Serviced- Order 102150	1		
2	102153	Arm - Adj.	1		-
3	102157	Spacer - 1/2 x . 54			
4		44734-S8 Washer - 1/2" Flat	1		
5		375571-S5 Bolt - 1/2-20 x 1 1/4 (Ad). Arm to Quad.			
100		& Tractor) Hex Hd.	1		
6	102151	Arm - Lock	1		-
7		302365-88 Bolt - T/16-14 x 1 1/4 (Arm to Quadrant)			-
	A CONTRACTOR OF THE PARTY OF TH	Carr.	1		-
8	102154	Arm Assy Spring Rel.	1		-
9		76028-S8 Pin = 3/8 x 1-1/16 Drilled	-		-
10		72017-S8 Cotter Pin - 1/8 x 3/4 (Arm Assy, to Ad).	-		-
		Arm)	1		-
11	102158	Spring	1		-
12	102159	Retainer - Spring	1		14.4

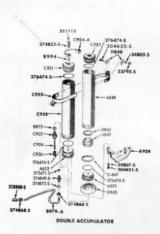
PA-8205-P

# TRANSPORT LOCK ASSEMBLY



# TRANSPORT LOCK ASSEMBLY

FIG.	PART NUMBER	PART NAME	REG'D	MODEL OR SERIES	YEAR
	149170	Transport Lock Assembly	2000-000000	N, 2N, 8N	20/50
		Consists of the following:	1986	27, 22, 027	39/52
1	149171	Bar, Transport Lock		THE PERSON NAMED IN COLUMN TWO IS NOT THE OWNER.	
2	100	Cam, Transport Lock N. S.	i		
3		73971-S8 Pin 3/8x1-3/8 Clevis	i		
4	185174	Spring, Compression			
5	he will him while	44726-S36 Washer, 3/8 Flat	1		
6	ode? assistal's	72017-S8 Cotter Pin, 1/8 x 3/4 (Spring Retaining)	1	min' - Mod STOTA	
7	149173	Pin, . 82 x 3.7 (3.4 H. C.) Clevis	1		
8		72037-S8 Cotter Pin, 3/18 x 1 (Lock		- the same and the	



#### RESERVE NITROGEN CONTAINER

FOR

#### ACCUMULATOR

Increase the Hydraulic Capacity of Series 6000 Tractors equipped with Single Accumulator. Install CBPN-953-B Reserve Nitrogen Container Kit for additional Hydraulic Power to operate Remote Hydraulic Control Valves and Cylinders.

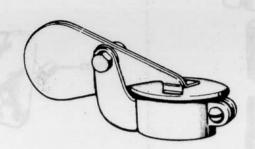
All parts shown in BOLD print on the filustration are contained in Kit CBPN-953-B. Other parts are reusable from your Single Accumulator System.

#### ACCUMULATOR GAS BOTTLE KIT, PART NO. CBPN-953-B

#### Consists of:

1	CONN-C957-A	Strap Assy Lower	2	CONN-B994-A	"O" Ring - Bolt (Lower)
1	C5NN-A924-A	Bracket - Accum.	2	376474-S	Seal - "O" Ring End.
1	C3NN-C955-A	Strap - Accum, Mtg.	1	33795-S8	Nut - 1/4-20 Hex
1	C3NN-C956-A	Tube Assv Accum.	1	304632-836	Bolt - 1/4-20 x 5/8 Hex Hd.
1	CONN-C958-A	Cylinder	1	34805-S8	Washer - 1/4 Lock
2	CONN-C951-A	End	4	34807-57	Washer - 3/8 Lock
1	C5NN-B979-A	Tube	2	304651-536	Bolt - 3/8-24 x 3/4 Hex Hd.
2	C3NN-D848-A	Reinforcement	2	304650-536	Bolt - 3/8-16 x 3/4 Hex Hd.
2	311113	Bolt - Tube	2	374868-538	Nut - 1/2 Flareless Tube
2	374823-5	"O" Ring - Bolt (Upper)	2	378908-8100	Ferrule - 1/2" Flareless Tube

RAINCAPS



# RAINCAPS AVAILABLE FOR ALL TRACTORS

PART NO.	SIZE	FOR USE WITH
CONN-5C208-A	1-1/2"	Vertical Exhaust Kit
		NAA-55237-A on
		134 Cu. " 55/- & 172" 55/57
CONN-5C208-B	1-3/4"	Vertical Exhaust Kit
	gmats)"	311933 on 172" 58/-
CONN-5C208-C	2''	6000 Tractors

# VERTICAL EXHAUST KITS

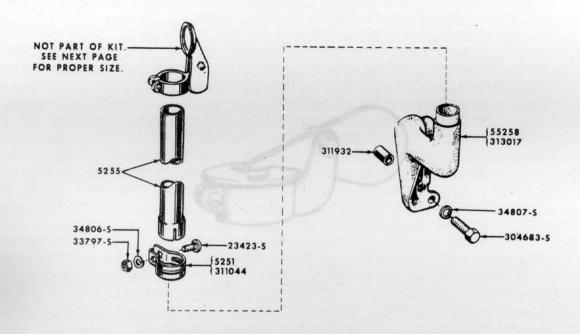
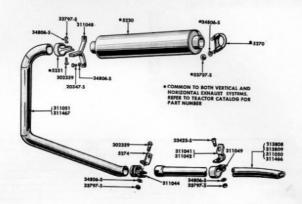


FIG:	PART NUMBER	PART NAME	NO. REQ'D	MODEL OR SERIES	YEAR
		VERTICAL EXHAUST KIT	rs		
-	NAA-55237-A	Kit - Vertical Exhaust (Less Raincap)	1	134"	53/
		Consists of the following:	1	172"	55/5
	NAA-55258-A	Elbow - Muffler Outlet Pipe Support	1		-
	NAA-5251-C	Clamp	1		
	NAA-5255-E	Pipe	1		
		34807-S7 Washer, 3/8" Lock	1	MAYA.	
		34806-S36 Washer, 5/16" Lock	1		
		304741-S36 Bolt, 3/8"-16 x 1-3/8" Hex Hd.	1		
		304683-S8 Bolt, 5/16"-24 x 1" Hex Hd.	1		25-11/1-50-0-11/1
		(Elbow to Fuel Tank Brkt)			
		34806-S36 Washer, 5/16" Lock	1		
		33797-S2 Nut, 5/16" - 18" Hex	1		
-		23423-S8 Bolt, 5/16"-18 x 1-1/8" (Pipe		E-MISH-M-100	-
		to Elbow) Carr.	1		
	311933	Kit, Vertical Exhaust (less pipe & raincap assy. Consists of the following:	.) 1	172"	58/
-	313017	Elbow, Muffler Outlet Pipe Support	1	and the state of t	
	311044	Clamp, Outlet Pipe	1	The second secon	
9		34806-S36 Washer, 5/16 Lock			
-		33797-S26 Nut, 5/16 - 18 Hex			-
		23423-S8 Bolt, 5/16-18 x 1.12" (Clamp			
		& Elbow to Muffler) Carr.	1		
-	311932	Spacer, Elbow	1	D. antonikeno	
Francisco (		34807-S8 Washer, 3/8 Lock			
-		304741-S36 Bolt, 3/8-16 x 1.38 (Elbow &	-		-
		Spacer to Block) Hex Hd.	1		
		34806-S36 Washer, 5/16 Lock	-		
_		304683-S36 Bolt - 5/16-24 x 1 (Elbow to	-		
		Block) Hex Hd.	1		
	(For Muffler	Outlet Pipe cut 311466 to desired length)	1		TO DESCRIPTION OF THE PARTY OF



. PART NO.	HORIZONTAL EXHAUST INSTALLATION FOR FO	NO. REG.	REMARKS	YEA
	Bracket Assy Muffler	1		
311048	34806-S36Washer - 5/16 Lock	-		
	304649-836 Bolt - 5/16-24 x . 75 (Bracket to Fuel			
	Tank Supp.) Hex Hd.	2		
311051	Pipe - Muffler Outlet	1_	Except Rowerop	
311467	Pine - Muffler Outlet	1	Rowerop	
277701	304758-836Bolt - 5/16-18 x 1.50 (Pipe & Clamp		- The second	
	to Bracket) Hex Hd.	2		
311044	Clamp - Outlet Pipe	1		
944933	34806-S7 Washer - 5/16 Lock			
•	33797-S2 Nut - 5/16-18 Hex			
	302357-536 Bolt - 5/16-18 x 1, 25 (Pipe Ext. & Cla	mp		_
	to Clamp Bracket), Carr.			
311050	Extension - Muffler Outlet Pipe	1	Except Rowcrop & S-O-S	
311466	Extension - Muffler Outlet Pipe	1	Except Select-O-Speed	Rowerop
NCA-5274-A	Bracket - Outlet Pine Clamp - Frt.	1		
311049	Clamp - Outlet Pipe Ext.		Except Rowcrop	
		2	Rowerop	
	34806-836Washer - 5/16 Lock			
	33797-82 Nut - 5/16-18 Hex		Except Rowerop	
	302357-S36Bolt - 5/16-18 x 1, 25 (Ext. & Clamp		Rowerop	
	to Ext. Bracket) Carr.		Комстор	
311041	Bracket - Outlet Pine Extension		172" Except Rowcrop	
311042	Bracket - Outlet Pine Extension	1	134" & Rowerop	
313808	Extension - Muffler Outlet Pipe		Select-O-Speed Except R	owerop
313809	Extension - Muffler Outlet Pine	1	Rowcrop Select-O-speed	
PA-8205-B			October,	1969

MUFFLER OUTLET EXTENSION PIPE KIT



П	PART NO.	PART BARE	MO.	REMARKS	YEA
		MUFFLER OUTLET EXTENSION POP			
	CONN-18298-A	Kit - Multier Outlet Extension Pipe Consists of the following:	AN 6000		61/
	C5NN-5A281-B	Pipe - Mittler Outlet Extension (N.S.) Clamp - Muttler Outlet Extension Pipe (3*)	1		
-					
_					
=					_
=					_
Ξ					_
Ξ					_
-					

A-7-1

# ACCESSORIES AND SPECIAL ITEMS

#### **COMBINATION TRANSMISSIONS**

AVAILABLE

FOR USE WITH

FORD 4-CYLINDER

FOUR SPEED TRANSMISSIONS



#### COMBINATION TRANSMISSIONS

C3NN-7C373-C \*

For all 4-Speed Transmissions

after Serial \$14257 58/

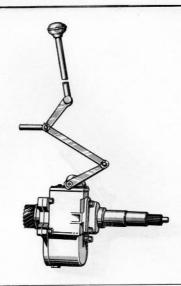
C3NN-7C373-D \*

For all 3 & 4-Speed Transmissions

prior to Serial \$14257 39/57

\* Refer to Tractor Parts Catalog for Component Service Parts

#### REVERSING TRANSMISSIONS



#### REVERSING TRANSMISSIONS

	L. H.	4-Speed Trans. after Serial \$14257	58/
C3NN-7C373-B C3NN-7C373-A	R. H.	4 Speed Trans. after Serial #14257	58/
C3NN-7C373-E	R. H.	3 & 4 Spd. Trans. prior to Serial #14257	39/57
C3NN-7C373-F	L. H.	3 & 4 Spd. Trans. prior to Serial #14257	39/57

#### REVERSING TRANSMISSION LEVERS

#### One Required With Each Transmission

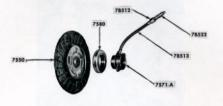
C3NN-7202-A	L, H,	Use W/CONN-7C372-A on 4-Spd. All Purpose after Serial \$14257	28/
CONN-7202-D	L. H.	Use W/CONN-7C372-A on 4-Spd. H. D. Industrial after Serial \$14257	58/
B9NN-7202-A	L. H. (Short)	Use W/CONN-7C372-A & D Only	39/
B9NN-7202-C	R. H. (Short)	Use W/CONN-7C372-B & C Only (NS- Use Components)	39/
CONDI PROT A	D W	Tino W/CONN-7C372-B & C Only	39/

Refer to Tractor Parts Catalog for Components of Transmissions & Lever Assemblies.

#### PRESSURE LUBRICATED CLUTCH RELEASE BEARINGS

#### INCREASE BEARING LIFE

These kits are adaptable to all Industrial Tractors with 4-Speed Transmissions prior to Serial \$153761 and with 5-Speed Transmissions prior to Serial \$154222. Also a 3 & 5-Speed Single Clutch Tractors produced after Serial \$14256 (1958/-).



#### CLUTCH RELEASE BEARING PRESSURE LUBE KIT

PART NO.	PART NAME	MO.	REMARKS	YEAR
CONN-7B511-A	Kit - Clutch Release Bearing Press. Lube		4Speed Trans.	55/
	Consists of:			
		CONN-7B511-A Kit - Clutch Release Bearing Press. Lube Consists of:	CONN-7B511-A Kit - Clutch Release Bearing Press. Lube AR.	ONN-7B511-A Kit - Clutch Release Bearing Press. Lube AR 4Speed Trans.

- (1) CONN-7B513-A Hose Assy.
- (1) CONN-7550-C Disc Assy.
- (1) CONN-7571-A Hub (Grease Type)
- (1) CONN-7580-A Bearing Assy.
- (1) CONN-7B522-A Retainer



#### CLUTCH RELEASE BEARING PRESSURE LUBE KIT

ria.	PART NO.	PART RAME	NO.	REMARKS	YEAR
	CONN-7B511-B	Kit - Clutch Release Bearing Press. Lub.	AR	5 Speed Trans.	55/
		Consists of:			0
		(1) CONN-7B512-A Fitting Assy.			
		(1) CONN-7B513-A Hose Assy.			
		(1) CONN-7550-C Disc Assy.			
		(1) CONN-7571-B Hub (Grease Type)			
		(1) CONN-7580-A Bearing Assy.			
		(1) CONN-7B522-A Retainer			

#### P.T.O. BELT PULLEY



#### AVAILABLE FOR:

FORD - DEXT^ - FORDSON MAJOR
TRACTORS

231265	Gear & Housing Assy.	1
9N-740-A2	Pulley Assy, - 9"	1
231272	Adapter - W/1-3/8 PTO	1
34808-57	Washer - 7/16 Lock	4
304669_836	Bolt - 7/16-20 x 7/8 Hex Hd	4

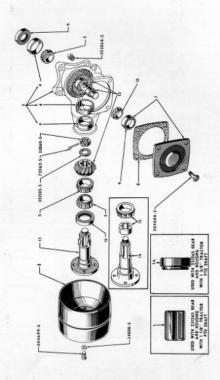
For Dexta 11-57/8-60
&
4-Cylinder Ford Tractors
from 1939 to date.

957E-760-D	
DKN-115050	

Poller	e.	Delve	Coor	Assembly	
rainey	~	Ditte	cicles.	Pasetring	

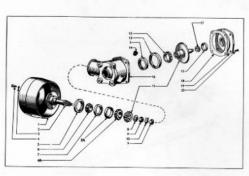
Pulley	and	Drive	Gear	Assembly	- 1

For Dexta from 8-60/ -For Fordson Major Tractors from 1952 to date,



ig:	PART NUMBER	PART NAME	NO.	MODEL OR SERIES	1.00
		P. T. O. GEAR HOUSING AND PULLE FOR DEXTA 11-57/8-60 AND FORD 4-CYLIN	YASSEMBLY	1020/	
_		FOR DEXTA 11-57/8-60 AND FORD 4-CILLY	DER FROM	1939/	
					10
-	231265	Gear & Housing Assy.			
		W/231082 Adapter W/1 1/8" P. T. O. Shaft	1		39/5
		W/231272 Adapter w/1-3/8" PTO Shaft	1		57/
1	231082	Adapter (1 1/8 to 1 3/8) w/1 1/8 P. T. O. Shaft	1		39/5
A	231272	Adapter (Spacer) w/1-3/8 PTO Shaft	1		57/
		mme (11 ft) - ft - 1	1		39/
	9N-740-A2	Pulley Assy. (PTO) 9" Dia. Steel	1		39/
2	9N-740-A2	Pulley Assy. (P. T. O.) 9" Dia, Steel	1		39/
		34808-S7 Washer, 7/16 Lock 304669-S36 Bolt, 7/16 - 20 x .88 (Pulley			
			4		
		to Shaft) Hex Hd.	•		39/
_		COMPONENTS OF GEAR & HOUSING	ASSEMBLIES	1	
			9N-736	231265	
3	231266	Housing Assy Gear	9N-130	1	39/
3	231266 9N-762	Housing Assy Gear Housing Assy Gear	1		39/5
3	354-102	87618-S2 Plug, 1/4-14 (Oil Filler) Pipe	1	1	39/
	9N-744	Cup - Drive Gear Brg. (Also part of Hsg.)	1		39/5
4	3N-144	Driven Gear Brg. (Also part of Hsg.)	2	2	39/
4	WAA-4221-A	Cup - Drive Gear Brg. (Also part of Hsg.)		1	39/
4	WAA-4221-A	Cup - Drive Gear Brg. (Also part of fisg.)			
5	9N-743	Cone & Roller, Shaft Bearing			
		W/9N-746 Shaft	1		39/5
		W/231368 Shaft	2	2	39/
5	WAA-4222-A	Cone & Roller, Shaft Bearing	**	1	39/
6	9N-749-B	Seal Assy Dr. Gear Brg.	1	**	39/5
6	231271	Seal Assy Dr. Gear Brg.		1	39/
7	9N-761	Cover Assy Gear Hsg.	1	1	39/
		304686-S36 Bolt, 7/16 - 14 x 1 (Cover to			2000
		Gear Hsg.) Hex Hd.	4	4	39/
	9N-747-A	Gasket - Gear Hsg. Cover . 018/. 023	AR	AR	39/
_	9N-747-B	Gasket - Gear Hsg. Cover , 013/, 019	AR	AR	39/
_	9N-747-C	Gasket - Gear Hsg. Cover . 008/. 015	AR	AR	39/
0	9N-753	Cup - Gear Pilot Brg. (Also part of 9N-761)	1	1	39/
0	9N-752	Cone & Roller - Gear Pilot Brg.	1	1	39/
2	9N-713	Gear Set - Drive & Driven (Matched)	1		39/5
2	231374	Gear Set - Drive & Driven (Matched)	**	1	39/
3		Shaft - P. T. O. Pulley N. S. (Use 309530)	1		39/5
4	231368	Shaft - P. T. O. Pulley		1	57/
*	309530	Shaft & Bushing Kit - P. T. O.	1	1	39/
		Consists of:			
		(1) 231368 Shaft			
		(1) 231369 Bushing			
15	231369	Bushing Assy Shaft Bearing (Used w/231368)	1	1	57/
		Consists of	*		417
		(1) Cone & Roller 9N-743			
		(1) Bushing N. S.			
-		351505-S8 Washer, 5/8 Flat	1	1	39/
_		72062-S8 Pin, 1/8 x 1 3/8 Cotter	i	i	39/
-		33860-S8 Nut, 5/8 - 18 (Driven Gear			
		Shaft) Hex Slotted	1	1	39/
16	9N-750-B	Seal Assy P. T. O. Shaft Brg.	1	1	39/
	-11-120-85	and the state of t	-		20/

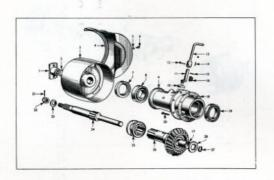
## DEXTA BELT PULLEY



## DEXTA BELT PULLEY 8-60/-

	2	For Use After Serial N	No. 63953
FIG.	PART NO.	QTY.	DESCRIPTION
	957E-760-D	1	Pulley & Drive Gear Assy PTO Right
	Consists of the	following -	Angle (W/10-1/4" Pulley)
1	957E-740-B	1	Pulley - Belt - 10-1/4"
2	957E-746-B	1	Shaft - Belt Pulley
3	34808-97	4	Lockwanher
4	304687 -536	4	Bolt - 7/16-20 x 1 Hex (Pulley)
5	957E-750-A	2	Seal - Belt Pulley
6	E105-GE-9	1	Cone & Roller Assy Shaft Brg Outer
6A	E137-GE-9	1	Bearing & Bushing Assy Shaft
7	E106-GE-9	1	Cup Bearing - Outer
7.4	E141-GE-9	1	Cup - Shaft Brg Inner
8	351505-88	1	Washer - Flat (Shaft Nut)
9	117554-ES	2	Nut - Shaft Lock
10	E81-GE-9	1	Lockwasher - Shaft
11	E127-GE-9	1	Gear Assy Drive
12	957E-743-A	1	Cone & Roller Assy Dr. Gear Brg.
13	957E-744-A	1	Cup - Dr. Gear Brg.
14	353051-ES	1	Plug - 3/4-14 Sq. Hd.
15	9N-753	1	Cup - Dr. Gear Brg.
16	957E-748-C	1	Housing Belt Pulley
17	9N-752	1	Cone & Roller Assy Dr. Gear Brg.
18	957E-747-A	AR	Gasket Cover (, 020/, 023)
18	957E-747-B	AR	Gasket Cover (. 016/, 019)
18	957E-747-C	AR	Gasket Cover (. 012/, 015)
19	957E-741-B	1	Cover - Housing
20	304668-836	4	Bolt - 7/16-14 x 7/8 Hex (Cover

## FORDSON MAJOR BELT PULLEY

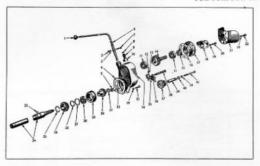


DEN-115050 PULLEY AND DRIVE GEAR

FORDSON MAJOR 52/-

FIG.	PART NO.	DESCRIPTION	FIG.	PART NO.	DESCRIPTION
1	N-115060-A	Bushing	15	354925-87	Pin - 3/16 x 1-1/8 Roll.
2	DKN-115103	Gasket	16	N-115095-A	Spring
3	DKN-115051	Pulley	17	957E-7513	Bushing
'4	DKN-115039	Guard	18	N-7166-A	Gasket
5	34807-87	Lockwasher	19	CONN-7C246-B	Bearing
6	304650+836	Bolt - 3/8-16 x 3/4 Hex Hd.	20	303221-58	Screw
7	N-115080-B	Retainer	21	72053-88	Pin - 1/8 x 1 1/4
8	N-7065-B	Bearing	22	45302-88	Nut - 3/4-16 Hex
9	DKN-115065	Housing	23	N-22393	Washer
10	N-115094	Block	24	DKN-115068	Shaft
11	N-115093-A	Lever	25	N-115091-A	Shifter
12	76264-S8	Pin	26	DKN-115066	Gear
13	DKN-115090	Handle	27	E15-GA-1	Ring
14	72009-5	Pin - 3/32 x 5/8 Cotter	28	DKN-1195	Washer

## RAISED POWER TAKE-OFF FOR FORDSON MAJOR



E30-GE-9 \* RAISED POWER TAKE-OFF FORDSON MAJOR 52/

FIG.	PART NO.	DESCRIPTION		FIG.	PART NO.	DESCRIPTION
1	7W-7213-B	Knob		22	304760-836	Bolt
2	33800-S8	Nut		23	74164-S	Key
3	34807-87	Lockwasher		24	E17-GE-9	Shaft
4	E20-GE-9	Gasket		25	DKN-994664	Ring
5	45304-S8	Nut		26	DKN-994649	Gear
6	E129-GE-9	Lever		27	E34-GE-9	Ring
7	118884-ES	Bolt		28	N-115069-A	Bearing
8	N-7228	Ring		29	E8-GE-9	Retainer
9	N-7227	Spring		30	E7-GE-9	Gear
10	N-7220-B	Retainer		31	44751-8	Washer
11	EOA-1225-A	Bearing		32	72090-58	Split Pin
12	353075-S	Ball		33	304800-S36	Screw
13	BB-7234	Spring		34	E163-GE-9	Housing
14	E11-GE-9	Shaft	- 9	35	DDN-K703	Shifter
15	E27N-7305-A	Seal		36	DKN-994570	Seal
16	E22-GE-9	Ganket		37	E3-GE-9	Gear
17	E162-GE-9	Retainer		38	E23-GE-9	Shaft
18	E15-GE-9	Cover		39	E24-GE-9	Shaft
19	34808-87	Lockwasher		40	87053-ES	Seal
20	304652 -836	Screw	C	41	22127-ES2	Screw
21	E26-GE-9	Guard		**	22121-232	ocrew

\*E30-Ge-9 No Longer Serviced - Replaced by: DDN-700-B P. T. O. Assy. N-115069-A Bearing DDN-K705 Shaft DDN-K713 Bearing

E7-GE-9 Gear Gasket E20-GE-9

### P.T.O. GUARD



FIG.	PART NO.	PART NAME	NO.	REMARKS	YEAR
		GUARD - P. T.O. COUPLING			
	231066	Guard - P. T. O Used W/Drawbar Hanger	1	8N, NAA, 600, 700, 800, 900	39/
		33896-S43 Nut - 5/16-18 Wing			-
		34806-S36Washer - 5/16 Lock	3		
		23423-S8 Bolt - 5/16-18 x 1 (Guard to Drawbar Hanger			
		Assy.) Carr.	2	8N, NAA, 600, 700, 800, 900	39/
	B9NN-581-A	Hanger - PTO Guard (Nec. when PTO Guard 231066			
	11/1/17/2000	is desired on Models 9N, 2N, 8N & NAA)	1	9N, 2N, 8N, NAA	39/5

## P.T.O. SPLINE COUPLING ADAPTER



231082

Adapts all Tractors with a 1-1/8 PTO Shaft to fit Implements with a 1-3/8 Universal

### LIVE P.T.O. CLUTCH ASSEMBLY

LIVE P. T. O. CLUTCH ASSEMBLY

23-12 & 230940 for NAA TRACTORS

No Longer Available

ria.	PART NO.	PART NAME	NO.		YEAR
		Shown below are the components of the above		11	
		that are still available for service.			
	2GA-8531	Snap Ring - Valve Spool	1		
	IP-77523-A	Snap Ring - Clutch Pressure	1		
	87032-394	"O" Ring - Valve Spool	2		
	97537-8	Snap Ring - Collector Ring	1		
	192844	Ball - 1/2" Dia, - After Serial \$23-12-7000	1		
	230642	Ring - Collector - Standard N. S.	1		
	230655	Plate - Driving - 54 External Teeth N. S.	8		
	230656	Plate - Driven - 45 Internal Teeth N. S.	8		
	230685	Hose Assy Clutch to Valve N. S.	1		
	230700	Pump Assy, - Hydraulic N. S.	1		

PA-8205-B

October, 1969

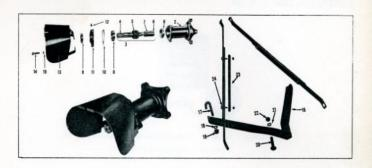


FIG.	PART NUMBER	PART NAME	- NO 0	MODEL OR SERIES	YEAR
AA.		A.S.A.E. P.T.O. Conversion Kit	10000	9N, 2N, 8N, NAA, 600, 700, 800, 900	39/55
		No Longer Serviced - Use Components		,,,,,	
		Consists of:			
2	230012	Housing (Extension)	1		
3	230014	Shaft Assy. (Extension)	1		
	113713	Decal	AR		
4	230015	Shaft (Extension)	- 1		
5	8N-779-A	Cone & Roller Assy. (Extension Shaft)	2		
6	230016	Sleeve (Extension Shaft)	1		_
7		60577-S Rivet 5/16 x 1-7/8 (Sleeve) Rd. H	d. 1		
8	9N-744	Cup (Outer Bearing)	2		
9	8N-790-A	Seal (Extension Dust)	1		
10	230019	Shim (Extension Housing Cover) , 005"	AR		
10	230032	Shim (Extension Housing Cover) . 012"	AR		_
10	230033	Shim (Extension Housing Cover) . 003"	AR		
11	230020	Cover (Extension Housing)	1		
12		87901-S8 Fitting 1/8" x 3/4" Lube	1		
13	230021	Guard Assy. (Extension)	1		
1		304762-S36 Bolt, 7/16"-14 x 1-1/2" (Grd.			
		Assy, to Cover to Hag, )Hex Hd.	3		
15		34808-S7 Washer 7/16" Lock	3		
16	230901	Extension Assy. (Drawbar)	1		
17	230900	"J" Bolt 5/8-18(Ext. Assy, to Lower Link)	2		
18	-	34811-S36 Washer 5/8" Lock	2		
19		33806-S36 Nut 5/8" - 18 Hex	2		
20		23553-S8 Bolt 5/8"-11 x 2 1/2" (Ext.	-		
		Assy, to Drawbar)Rd, Hd, Carr,	2		
21		34811-S36 Washer 5/8" Lock	2		
22	and the second	34849-S7 Nut 5/8" - 11 Hex	2		_
23	230031	Brace Assy, (Stay)	2		
24		304744-S36 Bolt 7/16"-20 x 1-3/8" (Brace	-		_
		Assy, to Lower Link) Hex Hd.	4		
		34808-S7 Washer 7/16" Lock	4		
		34671-S34 Nut 7/16" - 20 Hex	4		

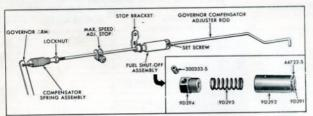
### LOCKABLE FUEL TANK FILLER CAP



C3NN-9030-A Cap Assy. - Lockable Fuel Tank Filler (With Keys)

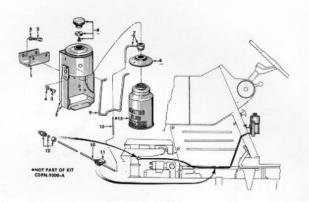
Fits all domestic Ford 4 & 6 Cylinder Tractors

## FUEL SHUT-OFF ASSEMBLY (GAS)



PREVENTS OCCURRENCE OF "AFTER FIRE" IN GASOLINE ENGINES

FIG.	PART NO.	PART NAME	NO.	REMARKS	YEAR
-	CONN-9D278-B	Plunger Assy, - Fuel Shut-Off		Gas Only	58/
	COMM-TESTIC S	Consists of Body & Plunger plus -			
		(1) CONN-9D291-A Plunger (N. S.)			
		(1) CONN-9D292-A Body (N.S.)			
		(1) CONN-9D293-A Spring		Marine Marine Marine	_
		(1) CONN-9D294-A Retainer			-
		(1) 44722-58 Washer			
		(1) 300353-S34 Set Screw			



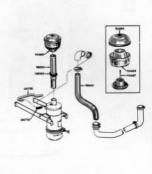
### DIESEL FUEL PRIMER ASSY. KIT

FIG.	PART NO.	PART NAME	NO.	REMARKS	YEAR
	CDPN-9300-A	Kit - Fuel Primer Assy	1	6000	63/
		Consists of:	1000		
1	C3NN-9A410-A	Bracket - Mounting	1		63/
2		304632-S36 Bolt - 1/4-20 x 5/8 (Attach, Mounting			-
		Bracket) Hex Hd.	2		63/
3		35001-S8 Screw 1/4-20 x 1/2 (Attach. Bracket to			
		Mounting Bracket) Thin Rd. Hd.	2		63/
4		34805-87 Lockwasher 1/4	4		63/
5	C3NN-9C778-A	Bracket Assy, Tank	1		63/
6	C3NN-9C775-A	Adapter - Tank	1		63/
7	C3NN-9C776-A	Plunger Assy - Control	1		63/
8	C3NN-9C773_A	Knob Assy - Control	1		63/
9	C3NN-9C774-A	Bracket Retainer - Tank	1		63/
10	166920	Tubing - 1/8 O. D. 25 Ft. Length	AR		63/
11		356668-S32 Clip (Tube Attaching)	1		63/
12	CCPN-9395-A	Connector & Nozzle Assy (Tube End to Manifold)	1		63/
-	CONN-16 A901-G	Decal - Warning	1		63/
13	C3NN-9A123-A	Starting Fluid - Pressurized Container (12 oz.)	1		63/


PA-8205-B

# FORD DIESEL PRECLEANER ASSY.





na.	PART NO.	PART NAME	NO.	REMARKS	YEAR
-		ALL PURPOSE - ROWCROP * LCG -	INDUSTRIAL		
	B9NN-9A660-A	Pre-Cleaner Assembly - Air	1	Accessory - Prior to Ser.	
1	BANN-A VOOR-V	Pre-Cleaner Assembly - Am		\$90876	58/59
_			1	Standard - Ser. \$90876-171247	59/63
-		Consists of -	1	Accessory	63/
9	B9NN-9A667-A	Base - Pre-Cleaner	1		-
3	B9NN-9A663-A	Body - Pre-Cleaner	1		-
4	B9NN-9A664-A	Cover - Pre-Cleaner	1		
5	B9NN-9A661-A	Tube Assembly - Pre-Cleaner	1	Accessory - Prior to Ser.	58/5
				Standard - Ser. #90876-171247	
	100	Consists of -	. 2	Standard - Seriesvolv-11121	
1	304634-836	Bolt - 5/16-18 x 5/8 Hex Hd.			
	34806-336	Lockwasher - 5/16	2		
	33797-82	Nut - 5/16-18 Hex (Tube to Hood)	2		



# DIESEL FUEL INJECTOR PUMP SHUT-OFF KIT

FOR FORD 4-CYLINDER
DIESEL TRACTORS

	B9NN-9A594-A	Kit - Fuel Injection Pump Shut-Off	NO. REQ.		
	Bakk-avsad-v		1	Used as Engine Safety	
		Rit - Fuel injection Famp seat-on		Used as Engine Safety Cut-Off W/Side Mtd.	
				Mowers	59/
+				110.1101	-
-					-
			-		-
					-
					-
			-		
7					
-					
_					
-					
-			-	-	_
			-		-
_					-
			_		-
-					
-					
-			_		_
-			-		-
_			-		-
1			-	and the same of th	_
_					
-					
-			1		-
-					1
-			-		-
					-

PA-8205-B

### **AUTOLITE SPARK PLUGS**



#### IDENTIFYING AUTOLITE SPARK PLUGS



FIRST LETTER EXAMPLE 14MM A5 18MM BT8 7/8"-18 TT8 10MM P6 SECOND LETTER EXAMPLE 3/8" A5

PLUG REACH

OTHER SECOND & THIRD LETTERS

7/16"

1/2"

3/4"

Resistor T Transport Tapered Seat Internal Series Gap

LETTERS AFTER NUMBER Shield

x Marine Outboard Moisture-proof Pack

HEAT RANGE



Hot Plugs 11, 10, 9 Medium Plugs

8, 7, 6 Cold Plugs 5, 4, 3, 2

A3X-M EXAMPLE

AL7

AE6

AG5

AERS

AT4

BF82

BZ8

ABS

A3X

A11, AR10, A9

AT8, A7, AT6

A5, A42, A32, A21X

#### AUTOLITE SPARK PLUGS

October, 1909

AXX	NOO-12405-P		161
A5	000-13405-J	44	37
AT	000-12405-A NOC-13405-B	45	38
ATX A9	900-11415-B 400-12415-A	46	383
AS/X	800-1245-3 800-1245-7	46	J11
ANX	NOC-12405-T NOC-12405-8		J11J 24J
ASS	000-12485-B	42-5	207
A42	800-12405-B	42-3	310Y
A52	BOO-12405-A	410	J12Y
AF2	N20-12405-A	448	J18Y
ARSS	000-12495-G	44772	3101
ARRZ	000-12495-K	45775	
AG2	NOC-12405-J	41773	NS
AG42	900-12405-D		
AGSB	C3P7-12405-AB		N12Y, UN12
AGND	C6NF-12405-A		
AG52	000-12465-L		NI 6Y
AG82	N00-12405-3	45XLS, 46XLS	
AGR42	N30-12405-D		
AGR52	N30-12405-E		
AGR82	N30-12405-Y		
ALTT	CONT-12405-A	452	H10
ALS	1A-12405-A		H11
AL11 AL82	34A-12405-A		H12
AR42	NOO-13405-R		HISY
ARSE	Not Serviced		XJ-12Y
AR82	300-12435-M 330-12435-C		XJ-18Y
AT3	N30-12405-C 000-12405-E		
ATLEA	CONF-12495-8		26
A79	NOO-12405-A		283
BPY	85 A-12405-76		UJ-12
BF42	78 A- 12405- A	0.000	870
DF62	37 A-12405-B	64TS 65TS	FIIY
BH12-2	BENN-PAGE-A	6019	FIAY
EDOSS	NOO-12405-II		AG6
DTS	N00-124m-0		YED-16
BTS	40-12405-C		D04
DT9	NOO-12495-U		
BT10	999-126%-E		E10 COMM
BTF3	B9T-12405-A		F10 COMM
RTFS	BTA-12405-A		850
BTF31	C2T7+12405-A		860
BTF31A	C4NF+12455+A		
BTF42	CSTZ-13405-A		
B78	NOO-12405.K		TID-16
14	Not Serviced	104	UY-6
TTS TTIO	18-12405-B		£1 COMM
	000-12405-F		\$2 COMM

PA-8205-B


# FORD TRACTOR

1	***************************************	4 500	-	-				-	-	į		PIATED S
			8	-	-	-	>	100	100	í í	10.0	3   8
3	All Post 4-Cyl, Coastion Tracket			Cres-seas-a	100	4-8,197	1	,	8	8	3	2
3	All Foot 4 Cyl, Gasdise Tracker (Scote-Pers)	•	- 3	AUA-1905A	41.4	100	-8/46-9		8	2	3	1
	All Pari 4 Cyl., Gambon Tactor		3	Controlle-P	10,10	P-19/10			8	2	3	2
ž	Major & Denta (7 heq.)	-	•	C08-001-9	10.41	U-ch/sp	*****	2	8	8	3	2
3	Fresher Major	=		0.00	18-3.FF	11-47.H	W-0-H	19'1	2	3	ě	2
2	fress		•	0.00	9.49	10-10-10	4.19		1		2	2.0
3	All find 4-CM, & 4-CM.	=		CDF-GHIT-A	à	B-1/16	1.44	*	8	1	5	
9	All Ped 9-Cpl., Cashine Taches	=		CMP-0801-9	10.11		0-13/M	3	2	- 5	- 6	2
ì	Salf-Propelled Ownless	=	0	Chaintead	h	h	9-5-6		8		9	5

HEADLAMP RELOCATING BRACKET KIT

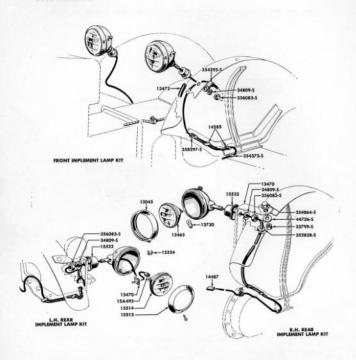
A-11-4

EXCELLENT FOR OPERATING FRONT MOUNTED CULTIVATORS AND LOADERS AT NIGH



	TRIT	HEADLAMP RELOCATING BRACKET Ford 4-Cylinder Tructors	
-	1	p Relocating Bracket	311618
		the following:	
	1	H. & L. H. (N. S. Separately)	
		Washer, 5/16 Lock	
		Bolt, 5/16 -24 x 1, 25 (Bekts.	
	4	to Rr. Bood & Side Panelal Sex Rd.	
	1	- Xesdamo	31/2991
		Plug, 1/2" (Used to plug head-	
	2	lamp mig. boles) Button	
	4	Clip (Cable to Side Fanel)	
October, 194	4	Clip (Cable to Side Panel)	05-B

## IMPLEMENT LAMP KITS 6000 TRACTORS

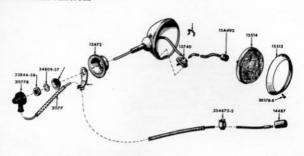


IMPLEMENT LAMP KITS - 6000 TRACTORS

PARTS TRACTOR CATALOG IMPLEMENT 1.4MP KIPS - 6000 VR ACTORS CONN-154506-4 Kit - Implement Lamp - Front (12 Vott) N. S. Separately Lamp Anny. - Implement (12 Volt) 21 C-13T43 41554-58 Scree, \$8-32 x .38 (Switch to Cane) C\$NN-15330-4 FDF-15514-A Bulb - 12 Volt (Atempte W/CONK-15550-A) Retainer - Door Lens Wire & Socket Assy. - Lamp 354295-8100 CUp - Wire 34809-37 Washer, 1/2" Lock 33846-38 Not, 1/2-20 (Lamp & Bracket to Fender) Hex Cable Assy. - Impl. Lamp (16.5") Cable Assr. - Impl. Lamp (49") 375232-5100 City - Wire 358297-522 Clip . Wire 254271-532 Clip - Wire Sheeve - Wire Protecting 8-1/2" Long YDY-14487-4 FDT-14487-D Connector - Double CONN-15A304-A Kit - Implement Lamp - Rear P. H 4000 centsts of: Lump Assy. - Impl. Rear. H. H. (Red & White) Consists of Lawy plan: N. S. Separately CONN-13465-A Dulb Assy. (White) 12 Volt Bulb Assy. (West) 12 Volt CONN-13045- A Door Assy. - Implement Lamp 3402-37 Washer, Ft-32 Lock 21458-8 Screw, \$4-22 x 1-1/4 (Door Assy.)Fil.hd. FDN-13479-A Bracket - Implement Lump R. H. 44726-535Warder, 3/8 Flat S7799-58 Nat, 3/8-16 Hex 304650-536 Rol, 3/8-16 x .75 (Dracket to Funder) Hex Hd. Spacer - Lump Mounting 34809-37 Washer, 1/2 Lock 23046-56 Not. 1/2-20 (Lamp & Spacer to 352838-8100 Grommet FDN-14454-A 354371-532 Clip - Wire 375232-8100 Chia - Wire Cable Assy. - Lamp Extension (15, 5%) FDT-14457-D CONN. 15A319. A Kit - Implement Lamp - Hear L. H. 5000 Lamp Assy. - Implement (See Lamp in CONN-15.6306- A above for Comp.) N. S. Separately Spacer - Lamp Mocaling 34809-37 Washer, 1/2" Lock

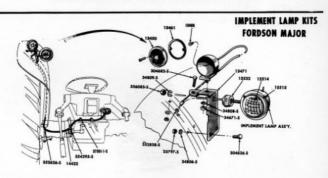
33846-S8 Not, 1/2-20 (Lamp & Spacer to Fender) Hex

## IMPLEMENT LAMP KITS FORD 4-CYLINDER TRACTORS



#### IMPLEMENT LAMP KIT - FORD

FIG	PART NUMBER	. PART NAME	NO.	MODEL OR SERIES	YEAR
	311786	Kit, Implement Lamp (12 Volt)	1		58/
	311785	Kit - Implement Lamp (6 Volt)	1		55/
		Consists of the following:			99/
	21C-13740	Switch Assy.	1		39/7-68
	B5NN-15N550-A	Switch Assy.	1		8-68/
	A Commence of the Commence of	41554-S8 Screw, #8-32 x .38 (Switch to Case)	2		0-007
	8N-15514	Bulb (6 volt) (Part of Lamp Assy. 311785)	1		39/7-68
10.5	B5NN-15530-A	Bulb (6 Volt) (Part of Lamp Assy. 311785)	1		8-68/
	FDF-15514-A	Bulb (12 Volt) (Part of Lamp Assy, 311786)	1		58/7-68
	B5NN-15530-B	Bulb (12 Volt) (Part of Lamp Assy. 311786)	1		8-68/
-	8N-15534	Retainer - Door Lens			
-	8N-15513	Door, Lamp	3		39/7-68
_	B5NN-15513-A	Door, Lamp			39/7-68
	B8NN-15A493-A	Wire & Socket Assv.	1		8-68/
					39/7-68
	8N-13472	30178-S13 Screw - \$8-32 x 5/8 (Door to Body) Bracket	1		
	311777				
-		Sleeve	1		
_	311778	Boot	1		
	311779	Clamp	1		
	311780	Washer	1		
		34809-S7 Lockwasher, 6" Lock	1		
		33846-S8 Nut, 1/2 - 10 (Mtg.)			
		354475-82 Clip	1		
	FDT-14487-B	Connector	1		
	8N-15532	Spacer (Part of Prior Impl. Lamp Kit)			
		(see of a rior impt. Lamp Kit)	1		39/57



#### IMPLEMENT LAMP KIT - FMD

	Kit - Implement Lamp (12 Volt)	1	Fordson Major	52/61
Aug Trans	No Longer Serviced - Order Components			4. 10.10
	Consists of -	17		
1C-13412-A	Wiring & Socket Assy Rear Lamp	1	Lamp w/o White Lens	
8N-13423	Bracket - Rear Lamp	1	Prior Lamp w/White Lens	52/61
	42750-S8 Bolt & Lockwasher Assy., 1/4-			
	28 x . 50 (Brkt. to Lamp) Hex Hd.	2	Prior Lamp w/White Lens	52/61
	34808-87 Washer, 7/16 Lock			30,01
	34671-S34 Nut, 7/16 - 20 Hex			
	355596-S8 Bolt, 7/16 - 20 x . 68 (Rear Lamp			
	Brkt, to Imp. Lamp Brkt, )Hex Hd.	1		
C6AB-13465-A	Bulb Assy., Single-Contact (12 Volt-3CP)	1		
The state of the s	Lens - Rear Lamp White N.S.	1	Prior Lamp w/White Lens	52/61
FAA-13447-A	Gasket - Rear Lamp White Lens	1	Prior Lamp w/White Lens	52/61
FDV-13450-A	Lens, Rear Lamp Red	1	Tree want wy course mens	04/01
FAD-13461-A	Gasket, Rear Lamp Red Lens	1		
FDF-13471-A	Bracket, Implement Lamp L. H.	1		
	34806-836 Washer, 5/16 Lock	3		
	55797-82 Nut, 5/16 - 18 Hex	3		
	304626-S36 Bolt, 5/16-18 x . 50 (Brkt. to			
	Fender) Hex Hd.	2		
	304682-836Bolt, 5/16 - 18 x 1" (Brkt. to	_		
	Fender) Hex Hd.	1		
	Lamp Assy., Imp. 12 Volt - N.S.	i		
FDF-15514-A	Bulb Assy., Imp. Lamp, 12 Volt	1		
8N-15513	Door, Implement Lamp	i		
8N-15534	Retainer, Implement Lamp Door	3		
8N-15532	Spacer, Implement Lamp Mounting	1		
	34809-87 Washer, 1/2 Lock	-		
	33846-S8 Nut, 1/2 - 20 (Lamp & Spacer	_		
	to Lamp Brkt, ) Hex	1		
FAC-14423-A	Wiring Assy., Rear Lamp Extension	1		
	352838-S100 Grommet, Ext. Wiring thru			
	L. H. Fender	1		
	375911-S100 Clip, Wiring	1		
	352626-S2 Clamp, Wiring	1		
	354295-S100 Clip, Wiring	1		


#### WARNING LAMP KIT



WARNING LAMP KIT

PHA.	PART NO.	PART MARE	MO. MEGA	PERAPRE	YEAR
-		Kit - Warning Lamp (6 Volt) (No Longer Services)	1	All Tractors	10/
		Order Componenta)			
-	-	Constate of the following -	-		
	231060	Bracket - Warning Lawn	1	7	
		34803-57 Washer - \$10 Lock			
		44713-88 Washer - \$10 Flat			
		34079-58 Nut - \$10-22 Nex			
		36844 -58 Servey - \$10-32 x 5/8" (Resolvet to			
-		Fender) Rd. Rd.	2		
	1H-13465-A	Sub - 6 Volt	1		
			-		58/
	FDU-13465-A	Bulb - 12 Volt	1		58/
	231146	Lens - Warning Lang - Red	1		
	231147	Lens - Warning Lamp - Amber	1		
		50012-513 Screw - \$8-32 x 1/2" (Less to Warning			
		Lamp Assy.) Flat Rt.	6		
	231148	Gastet - Warning Lamp Lens	1		
	231149	Ping - Trailer Lamp Disconnect Socket - 2-Pole	1		_
	113651	Bracket Assy Warning Lump & Reflector	1	Various Implements	55/

# FLASHER KITS



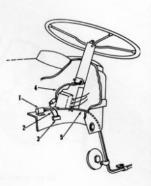


FIG.	PART NO.	PART NAME	NO.	REMARKS	YEAR
		TRACTOR WARNING LAMP FLASHER KI	Т		
		Kit - Tractor Warning Lamp Flasher (6 Voit) (Not Serv.)	1	Ford 4-Cylinder Gasoline	55/
		Kit - Tractor Warning Lamp Flasher (12 Volt)(Not Serv.)	1	Ford 4-Cylinder Diesel	58/
		Kits must be used with Warning Lamp Assy.			-
		CONN-13A486-A. For 12 Volt System change			
		bulb to FDU-13465-A.			
		Constata of -			
1	CONN-13A472-B	Flasher Assy (6Volt)	1		
		Flasher Assy (12 Volt) N. S.	1		
		34801-S8 Lockwasher - \$6			
		34064-S Nut - \$6-32			
		38631-S13 Screw - #6-32 x 1/2 (Flasher Assy, to			
		Hood Rear Panel) Pan Hd.	2		
2	CONN-13A477-A	Cable Assy, - Flasher Switch to Flasher	1		
3	FDN-11654-A	Switch Assy Lighting	1		
		34907-S7 Washer - 3/8 Int. Tooth Lock			
		351001-88 Nut - 3/8-24 (Switch Assy, to Rear			
		Hood Panel Assy.) Hex	1		
4		Cable Assy Switch to Junction Block N. S.	1		
	FDV-14526-A	Fuse (10 Amp.) - Part of Cable Assy.			
		CONN-13A476-A	1		_
5	CONN-13A474-A	Cable Assy, - Warning Lamp Flasher	1		
	CONN-13A475-A	Cable Assy, - Flasher Cable to Socket Extension	1		-
	1H-13465-A	Buib - Warning Lamp (6 Volt - 32 C, P.)	1		
	FDU-13465-A	Bulb - Warning Lamp (12 Volt - 32 C. P.)	1		

## PROOFMETER DRIVE

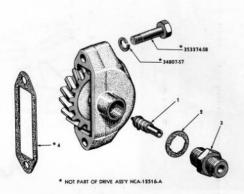


FIG.	PART NO.	PART NAME	NO.	REMARKS	YEAR
		PROOFMETER DRIVE ASSEMBLY			0.500
	NCA-12516-A	Drive Assembly - Proofmeter	1	620, 820 (Standard 1963 on)	56/62
		Consists of the following -			
1	EAF-17375-D	Adapter Assembly - Driven Gear	1		
2	NAA-17382-A	Gasket - Drive Bushing	1		
3	EAF-17381-A	Bushing - Drive Shaft	1		
4	EAF-911-B	Gasket - Hyd. Pump Gear Hsg.	1		
		34807-87 Washer - 3/8 Lock			
		353374-88 Bolt - 3/8-16 x 2, 38 (Drive Assy. to Cyl.		1	
-		Block) Hex Hd.	2		
				The second second second	
	Listed below are t	he other items required to install a Proofmeter on a 620 of	F 820 T	ractor.	
	Marian Marian Marian	· ·			_
	C3NN-17360-K	Proofmeter Assy Miles	1	W/5 Speed Trans.	
	C3NN-17360-N	Proofmeter Assy Miles	1	W/4 Speed Trans.	-
	C3NN-17360-J	Proofmeter Assy Miles	1	W/10 Speed Trans.	
	FAA-17368-B	Bracket - Proofmeter Mtg,	1		
	100	34939-37 Washer - #10-32 Int, Lock			
		34079-38 Nut - \$10-32 (Brkt. & Proofmeter to Rear			
		Panel) Hex	2		
	B9NN-17365-B	Cable Assy Proofmeter	1		
	9N-17668	Clip - Cable to Battery Support	1		

#### SEATS

#### REST-O-RIDE SEAT (LESS PAN) - C3NN-420-C \*

#### CUSHION PAN - C3NN-400-E

- ' Fits all Ford 4 & 6-Cylinder Tractors
- ' Specially designed rubber springs which will all but eliminate vibration.
- Seat may be adjusted to fit your own weight.
- Sturdily constructed with plated tie bar and leaf spring.
- ' Tilt back design permits operator to stand,

## DELUXE SEAT

### C3NN-400-C\*

- ' Fits all Ford Tractors except Offset,
- ' Foam rubber cushions.
- 'Wide backrest curved to fit the back,
- ' Tilt back design permits operator to stand,






#### DEXTA COMFORT SEAT

#### 957E-405-C\*

- ' Fits all Ford & Fordson Tractors
- ' Foam rubber cushion and backrest
- ' Tilt back design permits operator to stand,
- . Low Cost
- \* Refer to Ford 4-Cylinder and Dexta Tractor Parts Catalogs for components of above seats.



REST-O-RIDE TRACTOR SEAT

rid.	PART NUMBER	PART NAME	MEG.D	MODEL OR SERIES	YEAR
-		Rest-O-Ride Tractor Seat Assy Less Pan	- Annual of		
		(Not Serviced - Order C3NN-420-C)	- 1	9N, 2N, 8N, NAA	39/54
		Consists of the following:			
1	CONN-421-A	Base Assy. (Driver's Seat)	1		
2	305191	Bushing (Seat Base)	4		
3		Bracket & Bor (Driver's Seat Mounting) N. S.	1		
	230612	Bushing (From Tie Bar & Seat Sprg.)	4	(2 ea.)	
4	230638	Bar Assy, (Rear Tie)	- 1		
-	20000	34807-S7 Washer, 3/8" Lock			
		33799-S8 Nut, 3/8" - 16 Hex	2		
9.		304650-S56Bolt, 3/8" - 16 - 3/4" (Rear Tie			
		Bar to Mounting Bracket)	2		
	NDA-408-A	Spring Assy Drivers Seat Base	2*		
-	HDA-100-A	* 35140-S8 Screw, 3/8-16 x 1-1/2" Rd. Hd.			
		250234 Nut. 3/8-16 Elastic Stop (Sprg. Assy.			
		to Piate Base)			
_	305192	Bushing (Rear Tie Bar)	2		
5	230613	Shaft Assy. (Seat Suspension)	2		
6	230616	Washer, 49/64" L.D. x 1-1/4" O.D. x 14 Ga.			
-	*****	Flat (Front & Rear Tie Bar - Spring Bshg.)	6		
7	353647-S	Pin, 1/4" x 1-1/4" (Rear Tie Bar Base			
	100000000000000000000000000000000000000	Retaining) Roll	2		
9	353647-8	Pin, 1/4" x 1-1/4" (Shaft to Base Assy.) Roll	2		
10	NDA-448-A	Spring & Sleeve Assy., - L. H.	- 1		
11	NDA-447-A	Spring & Sleeve Assy., R. H.	1		
12	NDA-426-A	Sleeve Assy. (Seat Spring)	2		
-	230634	Spacer (to Rear Tie Bar)	2		
13	353647-S	Pin, 1/4" x 1-1/4" (Spring to Shaft) Roll	2		
14	NDA-462-A	Adjuster Assy. (Seat Suspension)	1		
-		354547-S Pin, 1/8 x 1" (Adjuster Assy.			
		to Spring) Roll	2		
15	230524	Link Assy. (Stabilizing)	1		
	230626	Bushing (Stabilizing Link)	2		
16	230632	Washer 33/64" x 1" x 1/16" (Stab. Link)Flat	4		
17		72035-S8 Cotter Pin 1/8" x 1"	2		
		356420-S8 Washer	2		
_		. NOTE: Used with 8N-400 Seat Assembly			

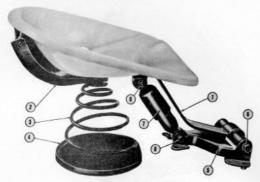


FIG.	PART NUMBER	PART NAME	NO.	MODEL OR SERIES	YEAR
-		Tractor Seat - Less Pan (NS -Use C3NN-420-C)	1	9N, 2N, 8N	39/5
		Consists of the following:			-
1	230270	Seat Support	1		
2	230277	Adjusting Bracket (Seat Mounting)	1		
3	230279	Spring (Seat)	1		-
4	230280	Spring Retainer Assy,	1		
	230283	Plug (Attached by Center Hsg. Tractor Bolt)	1		
		34808-S7 Washer, 7/16" Flat	1		
5	230284	Absorber Bracket (Seat Support Pivot)	1		
		304762-S36Bolt 7/16" - 14 x 1-1/2" (Front			
		of Bracket to Tractor) Hex Hd.	2		
		304703-S36Bolt, 3/8" - 16 x 1-1/6" (Rear	100	-	
		of Bracket to Tractor)	2		
6	230287	Rod (Pivot)	1		
6	230288	Bushing (Pivet Rod to Pivet Bracket)	2		
6		34809-S7 Washer, 1/2" Lock	- 2		
6		Washer Special - Flat N. S.	2		
6		304708-S36Bolt 1/2" - 20 x 1-1/8" (Pivot			
		Rod to Pivot Bracket) Hex Hd.	2		
7	231239	Shock Absorber Assy.	1		
8		34808-S7 Washer, 7/16" Lock	1		
8		34671-S34 Nut, 7/16" - 20 Hex	1		
8	230288	Bushing, Special (Shock Absorber to Absorber Bracket)	1		
8		Pin, Mounting (Shock Absorber to Absorber Bracket) N. S.	1		
8		34808-87 Washer, 7/16" Lock	1		
8		34671-S34 Nut, 7/16" - 20 Hex	1		
	The same of	Pin, Mounting (Shock Absorber to Seat) N. S.	1		
-	230288	Bushing, Mounting (Shock Absorber to Seat)	2		

FRONT RUMPER



ris.	PART NO.	PART BARE	MO.	PERMANA	150
-	C5NN-17750-B	Damper - Front	//21	Ford All Purpose & Dexta	39/
		354639-58 Bolt - 5/8-18 x 4 Hes) Bumper			-
		\$51505-88 Washer - 5/8 Flat ) to			-
		33806-834 Nut - 5/6-18 Hex ) Axie	2		-
		3 05236 Decal - Ford Mestification	1		_





# ### AND TO BY TOOL TRACTOR SOUTH





## HALF CABS



ne:	PART NUMBER	PART NAME	NO. REGID	MODEL OR SERIES	YEAR
		HALF	CABS		
	312958	Kit - Half Cab	1	9N, 2N, 8N	39/5
		Consists of:	30.0		and the same
	CONN-9420124-D	Door Assy R. H.	1	9N, 2N, 8N	39/5
	CONN-9420125-D	Door Assy L. H.	1	9N, 2N, 8N	39/5
	231277	Flap Assy Engine R.H.	1	9N, 2N, 8N	39/5
	231278	Flap Assy Engine L. H.	. 1	9N, 2N, 8N	39/5
	312964	Panel Assy Front	1	9N, 2N, 8N	39/5
	231273	Windshield Assy Adjustable	1	9N, 2N, 6N	39/5
	B9NN-9400024-A	Kit - Half Cab	1	700, 900	55/
	Datata-Mannesta-W	Consists of:			
-	CONN-9420124-E	Door Assy R. H.	1	700, 900	55/
	CONN-9420125-E	Door Assy L. H.	1	700, 900	55/
	312967	Flap Assy Engine R. H.	1	700, 900	55/
	312968	Flap Assy Engine L. H.	1	700, 900	55/
	312963	Panel Assy Front	1	700, 900	55/
	231273	Windshield Assy Adjustable	1	700, 900	55/
-	B9NN-9400024-B	Kit - Half Cab	1	NAA, 600, 800, 2000, 4030	53/
	Daitin-banners D	Consists of:			-
	CONN-9420124-D	Door Assy R. H.	1	NAA, 600, 800, 2000, 4030	53/
	CONN-9420125-D	Door Assy L. H.	1	NAA, 600, 800, 2000, 4030	53/
-	312965	Flap Assy Engine R. H.	1	NAA, 600, 800, 2000, 4030	53/
	312966	Flap Assy Engine L. H.	1	NAA, 600, 800, 2000, 4030	53/
	312963	Panel Assy Front	1	NAA, 600, 800, 2000, 4030	53/
	231273	Windshield Assy Adjustable	1	NAA, 600, 800, 2000, 4030	53/
-	231287	Windshield Assy Rigid	1	600, 800	55/5

PA-8205-B

PART NUMBER	PART NAME	NO.	MODEL OR SERIES	
	HALF CARS			
B9NN-9400024-C	Kit, Half Cab (Used W/Ind. Loader) Consists of:	1	NAA, 600, 800, 2000, 4030	
B9NN-9420124-A	Door Assy R. H. (w/Ldr. Only) Door Assy L. H. (w/Ldr. only)	1	NAA,600,800,2000,4030 NAA,600,800,2000,4030	
B9NN-9420125-A 312965	Flap Assy Engine R. H. (w/Ldr. Only)	1	NAA,600,800,2000,4030	
312966	Flap Assy Engine L. H. (w/Ldr.Only)	1	NAA,600,800,2000,4030	
B9NN-9400124- A 231287	Panel Assy Front (w/Loader only) Windshield Assy.	1	NAA, 500, 800, 2000, 4030 NAA, 600, 800, 2000, 4030	_
CONN-9400024-A	Kit - Half Cab	1	Dexta	
	Consists of:	1	Dexta	
CONN-9420124-A CONN-9420125-A	Door Assy R. H. Door Assy L. H.	1	Dexta	_
CONN-9400328- A	Flap Assy R. H. Front	1	Dexta	
CONN-9400329-A	Flap Assy L. H. Front	1	Dexta	
CONN-9400108-A	Panel Assy Front	1	Dexta	
CONN-9403100-A	Windshield Assy.	1	Dexta	
CONN-9400024-B	Kit - Half Cab Consists of:	1	6000	_
CONN-9420124-B	Door Assy R. H.	1	6000	
CONN-9420125-B	Door Assy L. H.	1	6000	
CONN-9400328-B	Flap Assy R. H. Front	1	6000	
CONN-9400329-B	Flap Assy L. H. Front	1	6000	
CONN-9400108-B CONN-9403100-B	Panel Assy Front Windshield Assy.	1	6000	-
20111-21121	O DESCRIPTION OF THE PROPERTY			-
	- Charles and the control of the con	40.00		
CONN-9400024-C	Kit - Half Cab (W/Loader) Consists of:	1	H, D, Industrial	
CONN-9420124-C	Door AssyR.H.	1	H. D. Industrial	
CONN-9420125-C	Door Assy L. H.	1	H, D, Industrial	
CONN-9400328-C	Flap Assy R.H. Front	1	H. D. Industrial H. D. Industrial	
CONN-9400329-C CONN-9400108-C	Flap Assy L. H. Front Panel Assy Front	1	H. D. Industrial	_
CONN-9403100- A	Windshield Assy.	i	H. D. Industrial	
C2NN-9400024-A	Kit - Half Cab	1	Fordson Major	_
CONT. 0400101 T	Consists of -			
C2NN-9420124-B C2NN-9420125-B	Door Assy R.H.	1	Fordson Major	
C2NN-9400328-A	Door Assy I. H. Flap Assy R. H. Front	1	Fordson Major Fordson Major	
C2NN-9400329-A	Flap Assy L. H. Front	1	Fordson Major	
C2NN-9400108-A	Panel Assy Front	1	Fordson Major	
C2NN-9403100-B	Windshield Assy.	1	Fordson Major	

### **FOLDING TOPS**



231055	Kit - Folding Top	1	Fordson Major	52/60
312961	Kit - Folding Top	1	9N, 2N, 8N, NAA, 600, 700,	
			800, 900, Dexts, 2000, 4030	

## REAR DROP CURTAINS



231050	Kit - Rear Curtain	1	Fordson Major	52/60
312962	Kit - Rear Curtain		9N, 2N, 8N, NAA, 600, 700,	
			800, 900, Dexta, 2000, 4030	

FORD HYDRAULIC OIL

#### ACCESSORIES AND SPECIAL ITEMS 200

\$66,000.00   \$60				
Col.	1QM-4664-A	Quart (12 Cann to a Case)	AR	
	1GM-4864-A	Gallon (6 Cans to a Case)	AR	
100 cm   1	1CM-4864-A	2 Gallon (8 Case to a Case)	AR	
TOTAL   TOTAL   TOTAL   TOTAL   TOTAL	5HM-4884-A	5 Gallon (Mt-Stacker Type)	AR	
	55M-4864-A	55 Gallon Drum	AR	
	FORD HYDRAULIC OIL	(S. A. E. 90)		
Color   Colo	1QM-4954-B	Quart (12 Case to a Case)	AR	
1986-1987.3   5 delite (SERVERE Year)   AS	1GM-4864-B	Gallon (6 Cass to a Case)	AR	
\$46-GHES	1CM-4864-B	2 Gatlon (3 Cans to a Case)	AR	
FORD TORRALICE OR   Sept.   Comm.   Comm.   Ab	5HM-4H4-B	5 Gallion (HI-Blacker Type)	AR	
Qui-486-D   Quert (19 Custon L Cost)   AB	55M-4884-B	55 Gallon Druce	AR	
TORAGENETA   Option IN Coast p.s. Charl   AR     TORAGENETA   Toglino IN Coast p.s. Charl   AR     TORAGENETA   Toglino IN Coast p.s. Charl   AR     TORAGENETA   Toglino IN Season Type   AR	FORD HYDRAULIC OIL			
1CM-2C48-A 2 Gallon (3 Case to a Case) AR 50M-2C48-A 5 Gallon (3-Sainter 2yee) AR	1QM-4884-D	Quart (12 Cane to a Case)	AR	
MIM-SCH-A 5 Gallon Dil-Stacker Type) AR	1GM-2C49-A	Gallon (6 Cans to a Case)	AR	
	1CM-2C48-A	2 Gallon (3 Cann to a Cuse)	AR	
	58M-2C66-A	5 Gallon (Hi-Stacker Type)	AR	
	55M-2C48-A	55 Gallon Drum	AR	

FORD HYDRAULIC OIL 10M-1C-41 58M-2C-41

1GM-2C-41 1CM-2C-41

NORD HYDRAULIC OIL (S.A. E. 50)

55M-2C-41

Quart (12 Cass to a Case) Gallion (6 Cass to a Case)

5 Gatton (HI-Starker Type)

AR AB AR AM

DIFFERENTIAL AND WET BRAKE LUBRICANT FOR 8000 TRACTOR

1CM-2C53-B PA-8205.B

October, 1969



C3NN-17125-A Grease Gun Assy. W/Filler Nipple

10, 000 lbs. maximum pressure 3 way reloading with standard grease cartridges, Filler Pump or by suction.



CONN-17125-E Suction Gun Assy. For servicing Oil Filters, Gear Cases,

Transmissions, Differentials, 1802 capacity. Non-drip nozzle. CONN-17A049-A - Nozzle-Suction Gun







Whip Hose - 1/8" N. P. T. Male Fittings Each End

B9NN-17A019-A CONN-17A019-A CONN-17019-B Hose - 12" Flexible Hose - 18" Flexible Hose - 120" Flexible B9NN-17A017-A Holster Clamp

Hold Grease Gun on machine always ready when its needed.



CONN-17125-A Power Luber (With Tank)

Air-Motor operated container holds any original 25-50 lb. refinery package, 10-ft. Hose,



CONN-17125-B Booster Pump (Econo-Luber)

Converts any original 25-50 lb, refinery container to a high pressure bucket pump. Includes primer pump bucket cover, 10 ft. Hose with professional type booster Valve. Can be attached in 60 seconds, Maximum pressure 5000 lbs.

CONN-17A019-B B9NN-17A020-A	Hose Assy. 120" Coupler Assy.	AR
B9NN-17A023-A	Pipe - Extension	1
87036-894	"O" Ring - Pipe	1



CONN-17125-C Power Luber (Less Tank)

High pressure, air operated. Includes Steel Cover which clamps to 25-50 lb. original refinery container in 30 seconds. 6 Ft. High Pressure Hose.



B9NN-17A022-A Filler Pump

Loads any grease gun equipped with a Ford Filler Nipple in 30 seconds. Keeps lubricant refinery clean and fits any original 25-50 lb. refinery container. Built for years of trouble-free performance.



#### GREASE GUN ACCESSORY ASSORTMENT

FIG.	PART NO.	PART NAME	NO.	REMARKS	YEAR
	APN-17135-A	Grease Gun Accessory Assortment  Consists of a colorful counter display carton plus the following parts:			
	B9NN-17A020-A	Coupler, Grease Gun	6		
	B9NN-17A023-A	Extension, 6" Pipe	4		-
	B9NN-17A019-A	Hose, 12" Flexible	5		-
	B9NN-17A016-A	Nipple, Filler	7		
	B9NN-17A013-A	Grease Gun Repair Kit (For Gun B9NN-17125-B)  Consists of Gasket, Packing, Jaws, Spring and Ball which are not serviced separately.	AR		
	CONN-17A013-A	Grease Gun Repair Kit (For Gun CONN-17125-D) Consists of Packings, Coupler Jaws, Gskts., Sprgs. & Steel Balls which are N.S. separatel	AR y.		
	CONN-17A044-A	Grease Gun Repair Kit (For Gun CONN-17125-F) Consists of Packings, Coupler Jaws, Wehr. & Outlet Body Assy, which are NS separately.	AR		
	309597	Lube Fitting Assortment Kit	AR		
		Consists of:			-
		87901-S8 Fitting, 1/8-27 x 3/4 Str.	3		-
		87907-S8 Fitting, 1/4-28 x 1/2 Str.	3		_
		87914-S8 Fitting, 1/8-27 x 29/32, 67-1/20	2		
_		87916-S8 Fitting, 1/8-27 x 7/8, 900	2		

PA-8205-B

# PAINT



rig.	PART NO.	PART NAME	NO. PEG.	REMARKS	YEAR
		PAINTS	0.20		
	M1J-438-SE2	Paint (Orange) 1 Qt. Can			
	M1J-956-SE2	Paint (Red) Quart			
	M1J-956-SE3	Paint (Red) Gallon			
	M1J-957-SE2	Paint (Gray) Quart			
	M1J-957-SE3	Paint (Gray) Gallon			-
-	M1J-1639-SE2	Paint (Blue) 1 Qt. Can			
	M1J-1639-SE3	Paint (Blue) Gallon			
	M1J-1640-SE2	Paint (Industrial Buf') Quart			
	M1J-1640-SE3	Paint (Industrial Buf) Gallon			
-	M1J-956-SE4	Spray Type Paint (Red) 12 oz.			
	M1J-957-SE4	Spray Type Paint (G: y) 12 oz.			
	M1J-1639-SE4	Spray Type Paint (Bi 12) 12 oz.			
	M1J-1640-SE4	Spray Type Paint (Inc. strial Buff) 12 oz.			-





#### PERFECT SEALING COMPOUND

B5A-19554-A 8A-19554-B

16 oz. Can

4 oz. Can



#### GASKET & THREAD SEALER

M-5398-C

8 oz. Can

Both of the above are excellent products for sealing gaskets, threads and hoses. The perfect sealing compound is available in two sizes. One for the shop or the smaller size for each major job.



(10 cc Bottle)

309758-A Loctite - Grade "A" 309761-HV Loctite - "HV" 309759-B Loctite - Grade "B" 309762-75 Ret. Comp. 309760-AV Loctite - Grade "AV" 309763-N Locquic Primer

This Sealant is a thin liquid that hardens into a rough plastic band when confined between closely fitting parts and out of contact with air. It has many uses in preventing Bolts, Nuts or Sheaves from loosening.



#### M1C-43 SILICONE GREASE (2 oz. Tube)

This light consistency greases is available for use on all transmission input shaft splines. It acts as a deterrent to corrosions and its stable viscosity and consistency assure that a film of lubricant will remain on the Splines during normal operating temperatures.

CESSORIES AND	SPECIAL ITEMS	
---------------	---------------	--

A-20-1

PART NO.	PAGE NO.	PART NO.	PAGE NO.	PART NO.	PAGE NO
1101.00	1138.313	13HLLICS	17:00 100	Carrent	E2508.165
E15.GA-1	7.8	X703	7-9	1085	1.7
C3. C8. 0	7.9	713	7.4	1118	1-8
ET. GE-9	7-9	740	7-4.6.7	1132	1-1, 6, 8
ES-GE-9	7.9	741	7-7	1134	1-8, 9
C11_GE_9	7.9	742	7.6.7	1154	1-6, 9
ESS-GE-9	7-9	764	7-6, 7, 31	1195	7-8
T17-GE-9	7.9	765	7-6.7	1995	7.9
E22-GE-9	7.9	747	7-6.7	1639	17.5
1222-GE-9	7.9	749	7.6	1640	17.5
223-GE-9	7-9	750	7-6.7	2315	2-2
224-GE-9	7-9	252	7-6, 7	2324	2.2
328-GE-9	7-9	753	7-6, 7	2.4645	2-1, 2
130-GE-9	7.0	760	7-4.7	24646	2-1, 2
134-GE-9	7.9	762	7-4	2782	2-1, 2
131-GE-9	7-7	779			
S81-08-9	7-7	779	7-11	3123	3-2
1105.CE.9	7-7	790	7-11	2287	3-1
E106-GE-9	7-7	803	5-2	3304	3-2
E127-GE-9	7-7	804	5-2	3,4360	1-3
11129.GE.9	7.7	805	5-2	3A370	1-3
1137.GE-9	7-7	809	5-2	34376	1.3
E141-GE-9	7.7	E048	5-8	3903	3-1
11152-GE-9	7.9	CBTT	5-3	3A540	3-1
E165-GE-9	7-9	2878	5-1	3D547	3-1
E1.74.9	1.6	2079	5.1	3,562	3-1
78-114-9	1-9	2860	5-1	3,4563	3-1
210.774-9	1-9	2661	5-1	38572	5-1
Endby9	3.2	D882	5.1	30521	3-1
ES-LO-9	3.2	B#83	5-1	3C\$32	3-1
28-1.0-9	3.2	Dane	5-1	3A591	3-1
K8-LD-9	3-2	911	11-11	3A766	3-1
E11-1-0-9	3.2	913	5.1	3A717	8-1
C18.1.0v8	3.2	4914	5.3	30749	3-1
1'68-LD-9	3-2	C923	5-3	30770	2-1
7 190-LO-9	3.2	A924	5-8	4221	7-6
191+LD-9	3.2	ASSE	5-1	6222	7-6
F195-LD-9	3-2	A951	5-1	4854	17-1
F-22-W0-9	1.2	C951	1.8	5182	5-3
1:3-WG-9	1-3	953	1-8	5C208	5-1
115,975.0	3.2	C955	5-8	5251	5-2
- (C.43	17.6	CMM	5.8	5255	5-2
2C-41	17-1	956	17-5	1274	6.2
1-2C-48	17-1	957	17-5	5,4251	5-3
2C-53	17-1	CRST	5-8	5R298	5-4
20-00	13-1	C958	5-8	2334	17-6
135	15-1	E979	5-8	6332	3-3
- 15	13-1	2019	3-1, 5-8	6333	
10		14000	3-1, 5-8		3-1
- 20	13-1, 2 3	1015	1-1	6714 7065	5-1 7-8
: 61	13-2	1015	1-2	7095	7-8
116	13-2	1017	1-6, 8	7166	7-8
118 110	17-5	1026	1-1, 6, 9	7202	7-3
	5-1	1033	1-8	7213	7-9
547	15-2	1036	1-6	7220	7-9
148	13-2	1037	1-8	7227	7-9
412	13-2	1000	1-6. 7	7228	7-9
451	5-1	1056	1-7	7234	7-9
100	5-1	1068	1-7	7305	7-9
508	5-4.5	1060	1-9	70373	7.1.2
513	5-4, 5	1065	1-2	7A511	7-3
561	7-10	1076	1.2. 9	78511	7-3
368	5-4.5	1077	1-1, 8	78512	7-3

7B522	7-3	15330	11-6, T	149171	5-7
9522	7.3	154493	11-6, T	149173	5-7
550 571	7-3	15499	11-6, 1	149173	5-7
	7-3	15513	11-6, 7, 8	160920	9-2
590			11-6, 1, 6	192844	7-10
509	3-2 7-10	15514 15532	11-6, 7, 8	230012	7-10
			11-6, 7, 8	230012	7-11
SST	3-2	15534	11-6, 7, 8	230014	
977	3-1	158/550	11-7		7-11
120	3-2	16.4901	3-1, 9-2	230016	7-11
130	9-1	17,4013	17-4	230019	7-11
123	9-2	17A016	17-4	230020	7-11
278	9-1	17.A017	17-2	220021	7-11
299	9-1	17,4019	17-2, 4	220031	7-11
090	9-1	17,4020	17-4	230032	7-11
293	9-1	17,4022	17-3	230033	7-11
294	9-1	27.4023	17-4	220042	5-4
00	9-2	17.4044	17-4	220044	5-4, 5
95	9-2	17,4049	17-2	230270	13-3
410	9-2	17063	1-10	220277	13-3
436	11.2	17125	17-2, 3	220279	13-3
594	9.4	17135	17-4	220280	13-3
660	9.3	17360	11-11	220263	13-3
663	9-3	11265	11-11	220284	13-3
664	9.3	17268	11-11	22028T	12-2
466T	9-3	17275	11-11	220288	13-3
7778	9-2	17381	11-11	220612	13.2
2774	9-2	17262	11-11	220613	12-2
7775	9-2	17668	11-11	220616	13-2
776	9-2	17710	1-5, 14-1	220624	13.2
2778	9-2	19354	17-8	230626	13-2
125	2-1, 2	22071	2-1, 2	230632	13-2
1654	11-3	22785	2-2	230634	13-2
655	11-3	5523T	6-3	230634	13-2
1667	11-3	55256	6-2	230671	1-2
654	11.10	77523	7-19	230687	1-1
106	11-10	102150	5-6	230000	1-1, 3
400 535	11-2	102151	5-6	230900	7-11
1045	11-6	102153	5-6	230901	7-11
	11-9		5-6	230917	5-4
412	11-6	102154	5.6	230914	5-4
423	11-8	102197			1-1
1447	11.8	102158	5-6	230983	
450	11-8	102139	5-6	230999	1.4
1461	11.4	113651	11-9		14-2, 5
465	. 11.6, 8 9, 10	112713	T-11	231055	14-2, 5
471	11.6	115039	7.8 7-4, 8	231060 231064	11-9 7-10
472	11-6, 7	115051	T-8	231076	5-5
1,4472	11-10	115060	7-6	231061	1-4
1,4416	11-10	115065	7-6	231062	7-6, 10
J415	11-10	115066	7-8	231146	11-9
J-477	11-10	115068	7-8	231147	11-9
730	11-6	115009	7-9	231148	11-9
740	11-6, 7	115080	7-6	231149	11-9
423	11-6	115090	7-8	231156	1-10
454	11-6	115091	7-6	231158	1-10
487	11-6, 7	115093	7-8	231239	13-3
1526	11-10	115094	T-8	231253	5-4
17306	11-6	115095			

NUMERICAL INDEX 231245 7-4, 6 2-1, 2 310065 312046 312670 231273 310896 312871 231277 310991 312874 231216 14-3, 4

PART NO

7-6 211048

PART NO.

ACCESSORIES AND SPECIAL ITEMS

PART NO.

312961

A-20-5

PAGE NO.

14-2, 3

7-6 312942 14-2. 5 7-6 311050 312943 250234 14-3. 4 311466 312966 14.2. 4 309525 311467 312967 14-2 309530 14-3 209550 312800 212806 3/9758 309759 7.9 209750 7-9 311933 6-2 9400108 14-4 209763 312399 1-10 9400124 310025 312533 9400328 212585 310031 9403100 310035 9420124 14-3, 4

14-2, 3, 4 312621 9420125